PROPOSED CHILDCARE CENTRE

AT: 54 WESTMINSTER STREET, SCHOFIELDS NSW



	Sheet List		
Sheet Number	Sheet Name	Current Revision	Current Revision Date
	T	1	
A000	COVER PAGE	H	02/11/2021
A001	SITE PLAN	H	02/11/2021
A003	SITE ANALYSIS	H	02/11/2021
A004	DEMOLITION PLAN	Н	02/11/2021
A100	BASEMENT PLAN	Н	02/11/2021
A101	GROUND FLOOR PLAN	Н	02/11/2021
A102	ROOF PLAN	Н	02/11/2021
A200	ELEVATIONS 01	Н	02/11/2021
A201	ELEVATIONS 02	Н	02/11/2021
A202	SECTIONS 01	Н	02/11/2021
A203	SECTIONS 02	Н	02/11/2021
A300	SHADOW DIAGRAM 01	Н	02/11/2021
A301	SHADOW DIAGRAM 02	Н	02/11/2021
A302	SHADOW DIAGRAM 03	Н	02/11/2021
A303	SHADOW DIAGRAM 04	Н	02/11/2021
A304	SHADOW DIAGRAM 05	Н	02/11/2021
A305	SHADOW DIAGRAM 06	Н	02/11/2021
A306	SHADOW DIAGRAM 07	Н	02/11/2021
A400	MATERIALS & FINISHES	Н	02/11/2021
A401	9m HEIGHT LIMIT DIAGRAM	Н	02/11/2021
A402	FLOOR AREA DIAGRAMS	Н	02/11/2021
A403	UNENCUMBERED FLOOR AREA CALCULATION	Н	02/11/2021
A500	LANDSCAPING PLAN	Н	02/11/2021
A501	LANDSCAPING LEGEND	Н	02/11/2021
A502	LANDSCAPING SPECIFICATION	Н	02/11/2021
A503	DEEP SOIL DIAGRAM	Н	02/11/2021
A504	EXCAVATION DIAGRAM	Н	02/11/2021
A506	SITE COVERAGE DIAGRAM	Н	02/11/2021
A507	DETAIL SECTION	Н	02/11/2021
A508	DETAIL SECTION	Н	02/11/2021
A509	DETAIL SECTION	Н	02/11/2021

ARTIST IMPRESSION

REVISIO	REVISION SCHEDULE							
ISSUE	DESCRIPTION	ISSUED BY	DRAWN BY	DATE				
Α	DRAFT PLANS	NF	SO	01/12/2020				
В	DEVELOPMENT APPLICATION	NF	SO	07/12/2020				
С	GENERAL AMENDMENTS	NF	SO	04/01/2021				
D	GENERAL AMENDMENTS	NF	SO	21/05/2021				
E	GENERAL AMENDMENTS	AS	SO	29/07/2021				
F	GENERAL AMENDMENTS	NF	SO	27/09/2021				
G	GENERAL REVISION TO GF PLAN ADJUSTED CLASSROOM SIZES	NF	SO	28/10/2021				
Н	GENERAL REVISION TO GF PLAN	NF	SO	02/11/2021				

DISCLAMER:
CONCEPTS AND INFORMATION CONTAINED IN THIS DRAWING ARE COPYRIGHT AND MAY
CONCEPTS AND INFORMATION CONTAINED IN THIS DRAWING ARE COPYRIGHT AND MAY
PERMISSION OF U.S. ARCHITECTS PTV. LTD. DO NOT SCALE THIS BRAWING, U.SE FOLINED
DIMENSIONS ONLY. VERIFY ALL PROJECT DIMENSIONS BEFORE COMMENCING ON STIE
WORK OF OF THE PRIRECATION, NOTHINE 28 ARCHITECTS THY LTD OF ANY

WESTMINSTER PROJECTS

DRAWING TITLE

COVER PAGE

THIS DRAWING ISSUE
HAS BEEN REVIEWED
BY

DIRECTOR-SO

PROJECT NUMBER

DRAWING No.

037 / 17-18

A000

PROJECT PROPOSED CHILDCARE 54 Westminster Street Schofields

JS Architects Pty Ltd

Suite 4.04, Level 4, No: 5 Celebration Drive


BELLA VISTA ~ NSW 2153 Australia

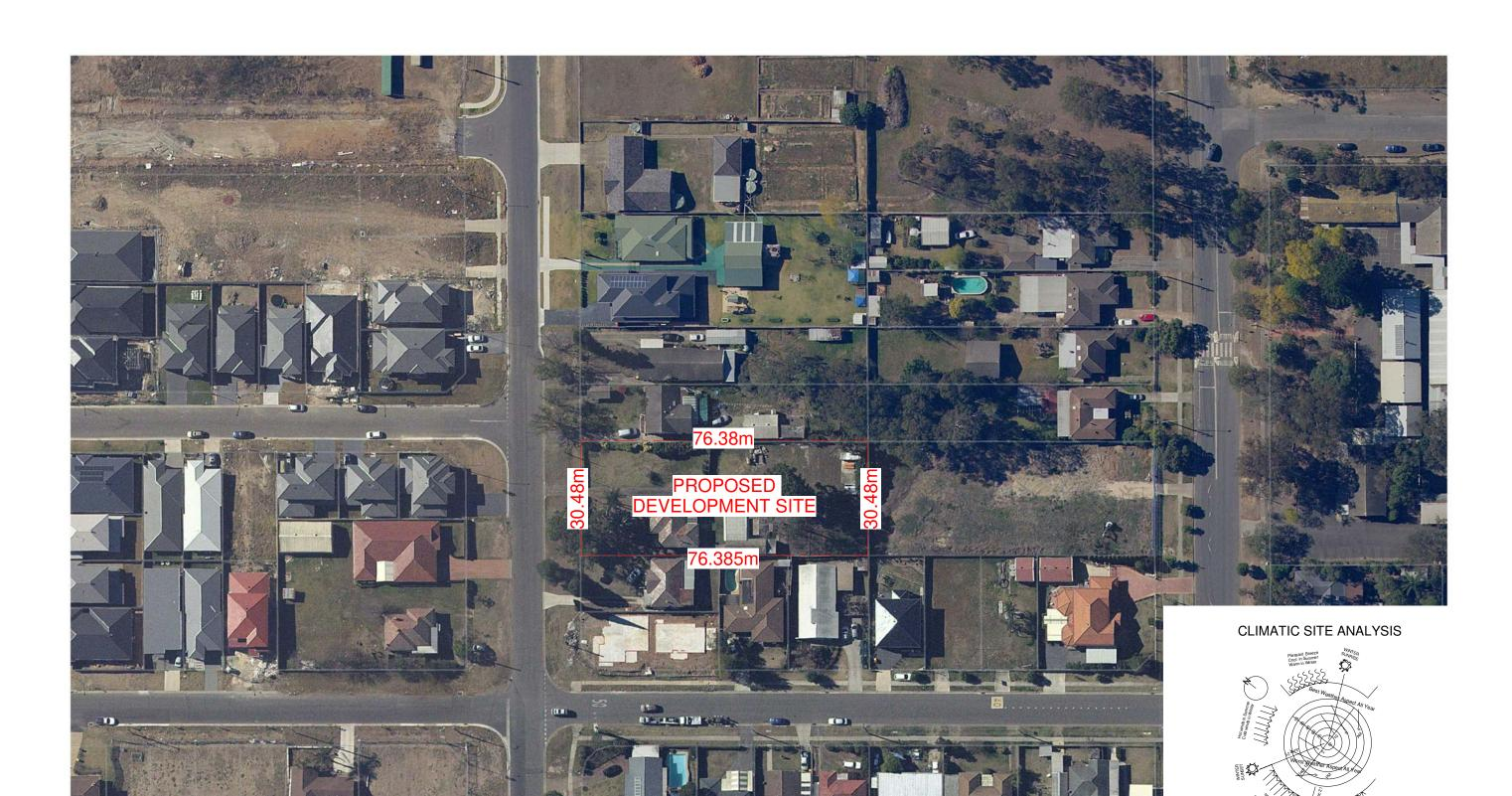
T : \$1 2 8814-6991 FAX: 61 2 8814-6992

M :51 412 60 60 60 4




Redgum Survey of Subject Trees to be Retained & Tree Protection Zones All Tree Protection Zones are to be measured on site I SINGLE STOREY CLAD HOUSE TILE ROOF Χ DP 100795 DP 202227 STREE TREE 6 RECOMMENDED TO BE TRANSPLANTED FROM THE FRONT TO THE REAR OF THE SITE. - TPZ PROTECTION TO BE INSTALLED IN SITU PRIOR TO DEMOLITION AND TREE RELOCATED PRIOR TO CONSTRUCTION PROPOSED SINGLE STOREY ____ 163 CHILDCARE DP 1981 OUTDOOR PLAY WESTMINSTER 76.385m **CALCULATION DATA** TREES TO BE RELOCATED Site Area: 2327 m² 102 Child Care: DP 1193127 Floor Area: Ground Floor: 703.88m² 2 1652 Playground: TREE 7 RECOMMENDED FOR REMOVAL DUE TO PROPOSED DEVELOPMENT IMPACTS. INDICATIVE SITE PLAN DP 707664 Covered Play area: 108.40m² DP 574523 DP 1193343 Total: 746.38m² 1:200 Car Parking: Required: 36 Staff Parking: 18 Redgum legend 101 Indicative location of Tree Protection fencing which is to be measured on site and positioned Visitor Parking: 18 Tree Protection Zone (TPZ), fencing with setbacks as indicated, or other Disabled: 4 along the Tree Protection Zone, excavation zone or proposed building footprint and to remain protection measures or works as indicated. installed for the duration of the development. Installation of boundary fences within rootzone to Landscaping Area: Tree Protection Zone, area of special protection measures or works outside of be of pier and beam construction. Proposed: 708.835m2 (30.46%) fenced area Red dotted Tree protection around trees relates to relocation of fencing when construction is Relocated **Tree Protection Zone**, area of special protection measures or works to be undertaken within these areas. outside of fenced area once construction commences.-All works to be carried out within blue Tree Protection area after works commences is to be Tree Numbers - trees to be retained only. undertaken in consultation with site arboriculturist Subject trees represented by the approximate location of the trunk





SITE ANALYSIS 1:500



CONSULTANTS

NORTH POINT

THIS DRAWING ISSUE HAS BEEN REVIEWED BY DIRECTOR - SO

WESTMINSTER PROJECTS DRAWING TITLE SITE ANALYSIS

DATE SCALE @ A1

PROJECT NUMBER DRAWING No. **037 / 17-18** A003

PROPOSED CHILDCARE

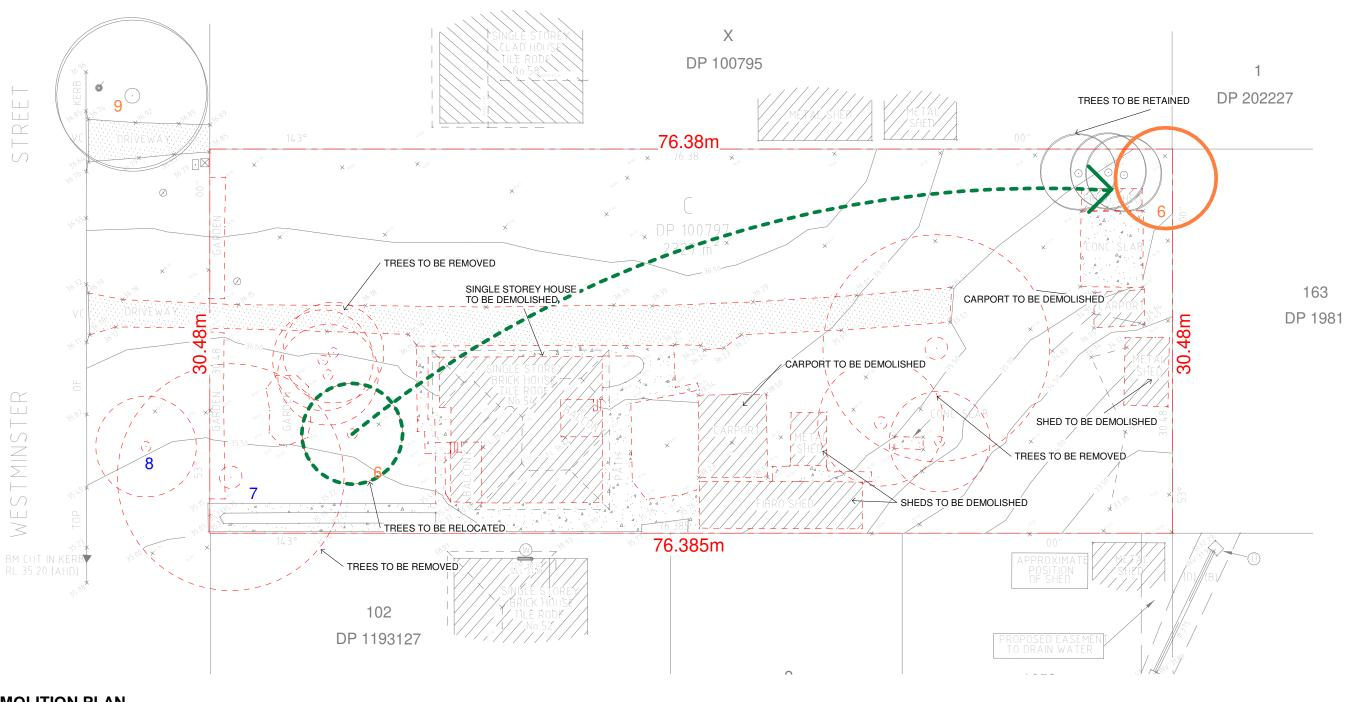
54 Westminster Street Schofields

JS Architects Pty Ltd Suite 4.04, Level 4, No: 5 Celebration Drive BELLA VISTA ~ NSW 2153 Australia T : 61 2 8814-6991 FAX: 61 2 8814-6992
 M : 61 412 06 06 04
 E : info @ jsarchitects.com.au
 www.jsarchitects.com.au
 ABN 70 119 945 575
 Nominated Architect* Sporm of Orbutzwar (BMA 6865)



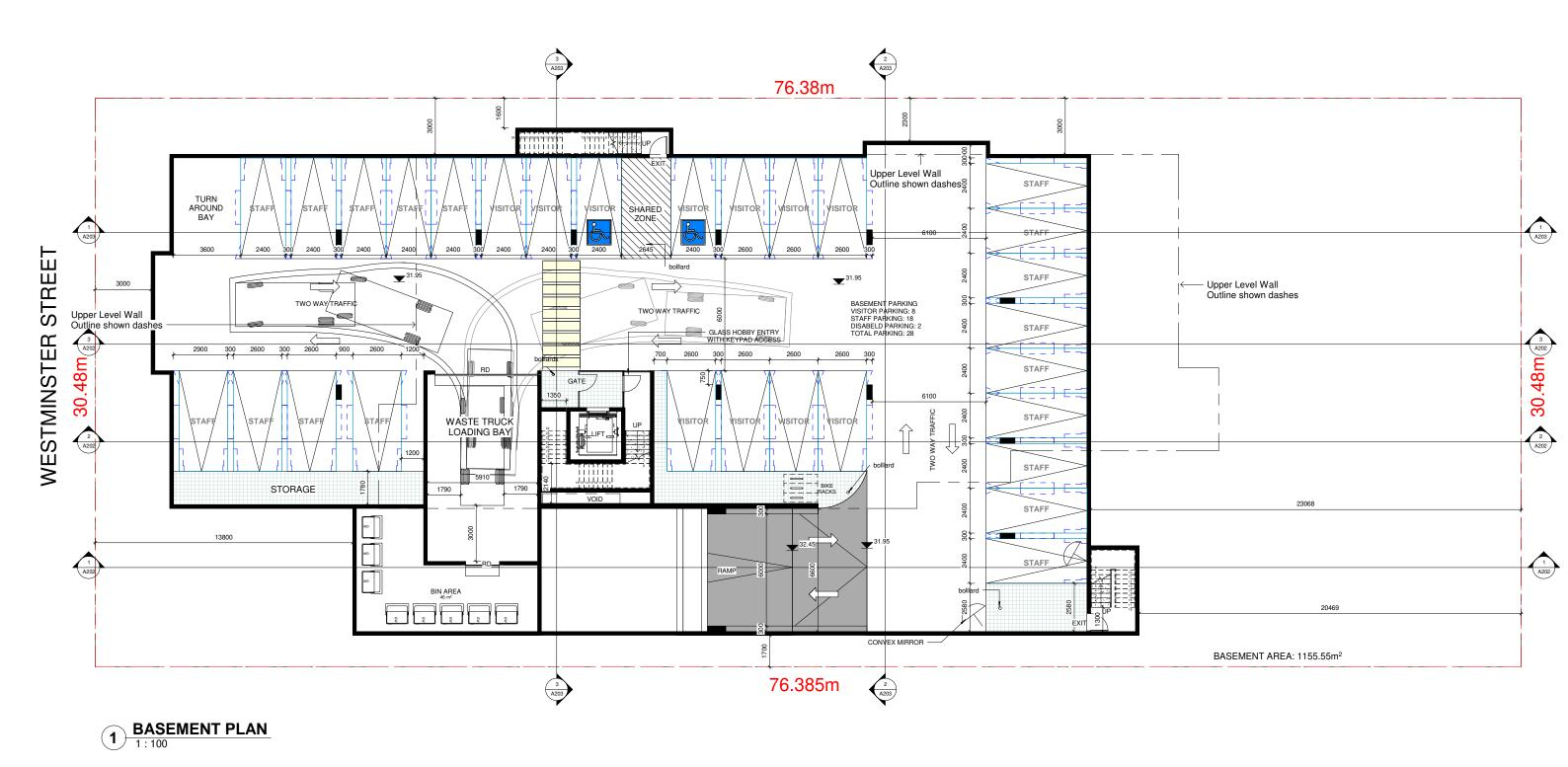
NOTE
SITE ANALYSIS PLAN IS TO BE READ IN CONJUNCTION
WITH THE ARCHITECTURAL DRAWINGS, THE SHADOW
DIAGRAM PLANS AND THE STATEMENT OF
ENVIRONMENTAL EFFECTS, INCLUSIVE OF THE
PHOTOGRAPHS & THE STREETSCAPE
ELEVATION.



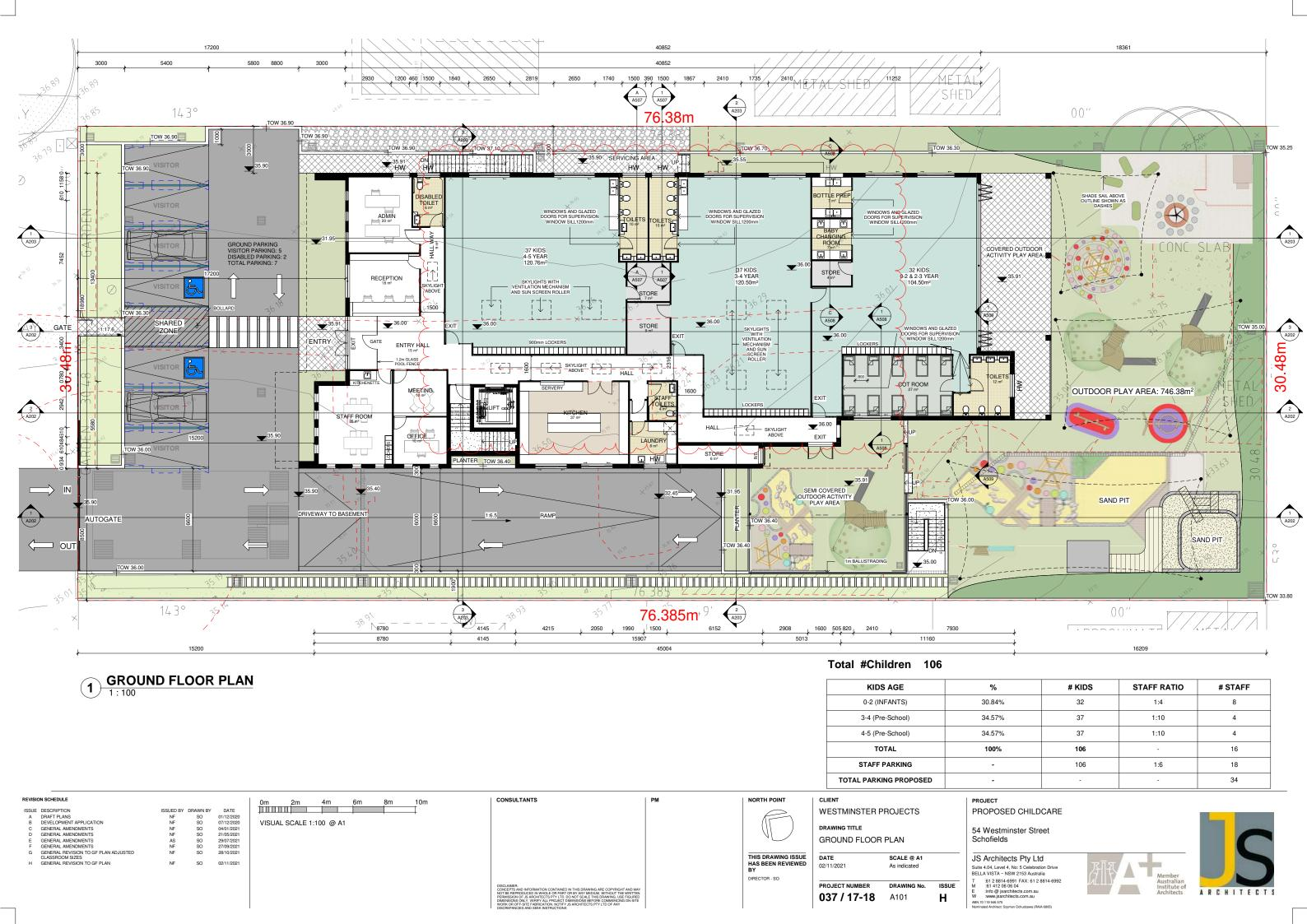


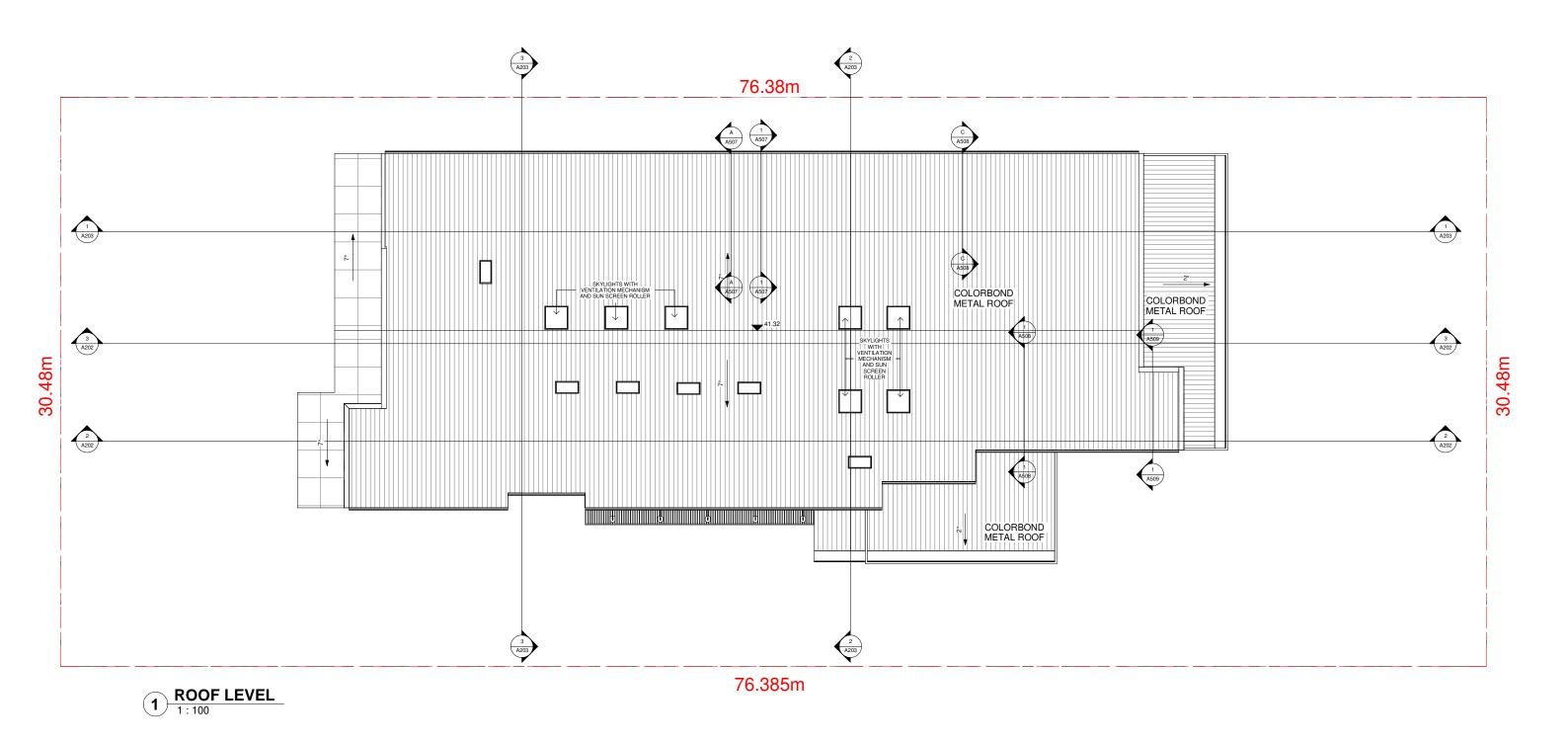
1 DEMOLITION PLAN


REVISION SCHEDULE CONSULTANTS NORTH POINT ISSUE DESCRIPTION
A DRAFT PLANS
B DEVELOPMENT APPLICATION
C GENERAL AMENDMENTS
D GENERAL AMENDMENTS
E GENERAL AMENDMENTS
F GENERAL AMENDMENTS
G GENERAL AMENDMENTS
G GENERAL ROMENDMENTS
G GENERAL REVISION TO GF PLAN ADJUSTED CLASSROOM SIZES
H GENERAL REVISION TO GF PLAN WESTMINSTER PROJECTS PROPOSED CHILDCARE DRAWING TITLE 54 Westminster Street Schofields DEMOLITION PLAN THIS DRAWING ISSUE HAS BEEN REVIEWED BY **DATE** 02/11/2021 SCALE @ A1 1:150 JS Architects Pty Ltd Suite 4.04, Level 4, No: 5 Celebration Drive BELLA VISTA ~ NSW 2153 Australia DIRECTOR - SO :61 2 8814-6991 FAX: 61 2 8814-6992 :61 412 06 06 04 :info@ jsarchitects.com.au :www.jsarchitects.com.au PROJECT NUMBER DRAWING No. **037 / 17-18** A004



REVISION SCHEDULE 0m 2m 4m 6m CONSULTANTS NORTH POINT CLIENT A DRAFT PLANS
B DEVELOPMENT APPLICATION
C GENERAL AMENDMENTS
D GENERAL AMENDMENTS
E GENERAL AMENDMENTS
G GENERAL AMENDMENTS
G GENERAL AMENDMENTS
G GENERAL AMENDMENTS
G GENERAL REVISION TO GF PLAN ADJUSTED CLASSROOM SIZES
H GENERAL REVISION TO GF PLAN WESTMINSTER PROJECTS PROPOSED CHILDCARE 01/12/2020 07/12/2020 04/01/2021 21/05/2021 29/07/2021 27/09/2021 28/10/2021 VISUAL SCALE 1:100 @ A1 DRAWING TITLE 54 Westminster Street BASEMENT PLAN Schofields THIS DRAWING ISSUE HAS BEEN REVIEWED BY DATE SCALE @ A1 JS Architects Pty Ltd Suite 4.04, Level 4, No: 5 Celebration Drive BELLA VISTA ~ NSW 2153 Australia DIRECTOR - SO :61 2 8814-6991 FAX: 61 2 8814-6992 :61 412 06 06 04 :info @ jsarchitects.com.au :www.jsarchitects.com.au :170 119 946 575 PROJECT NUMBER DRAWING No. ISSUE **037 / 17-18** A100 Н














0m 2m 4m 6m 8m VISUAL SCALE 1:100 @ A1

CONSULTANTS

WESTMINSTER PROJECTS DRAWING TITLE ELEVATIONS 01 THIS DRAWING ISSUE HAS BEEN REVIEWED BY DATE SCALE @ A1 02/11/2021 DIRECTOR - SO PROJECT NUMBER DRAWING No. **037 / 17-18** A200

CLIENT

NORTH POINT

PROPOSED CHILDCARE

54 Westminster Street Schofields

JS Architects Pty Ltd

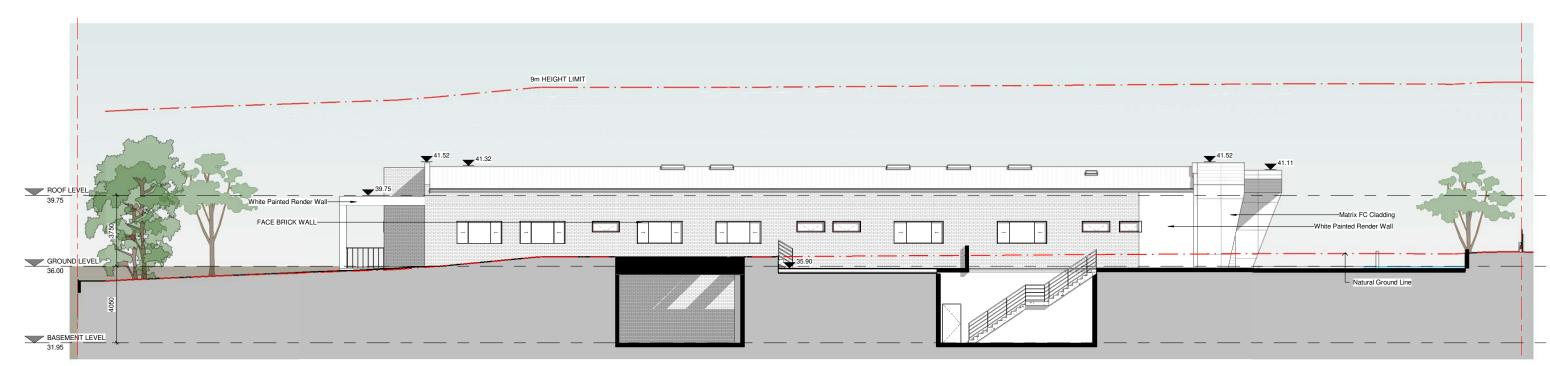
ISSUE

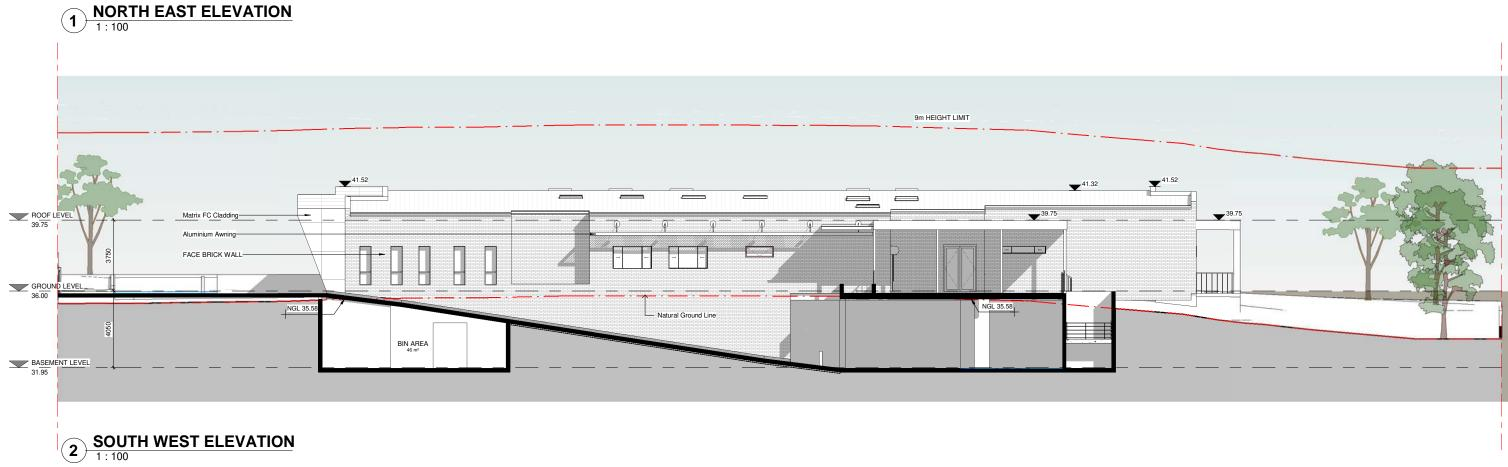
Н


Suite 4.04, Level 4, No: 5 Celebration Drive BELLA VISTA ~ NSW 2153 Australia

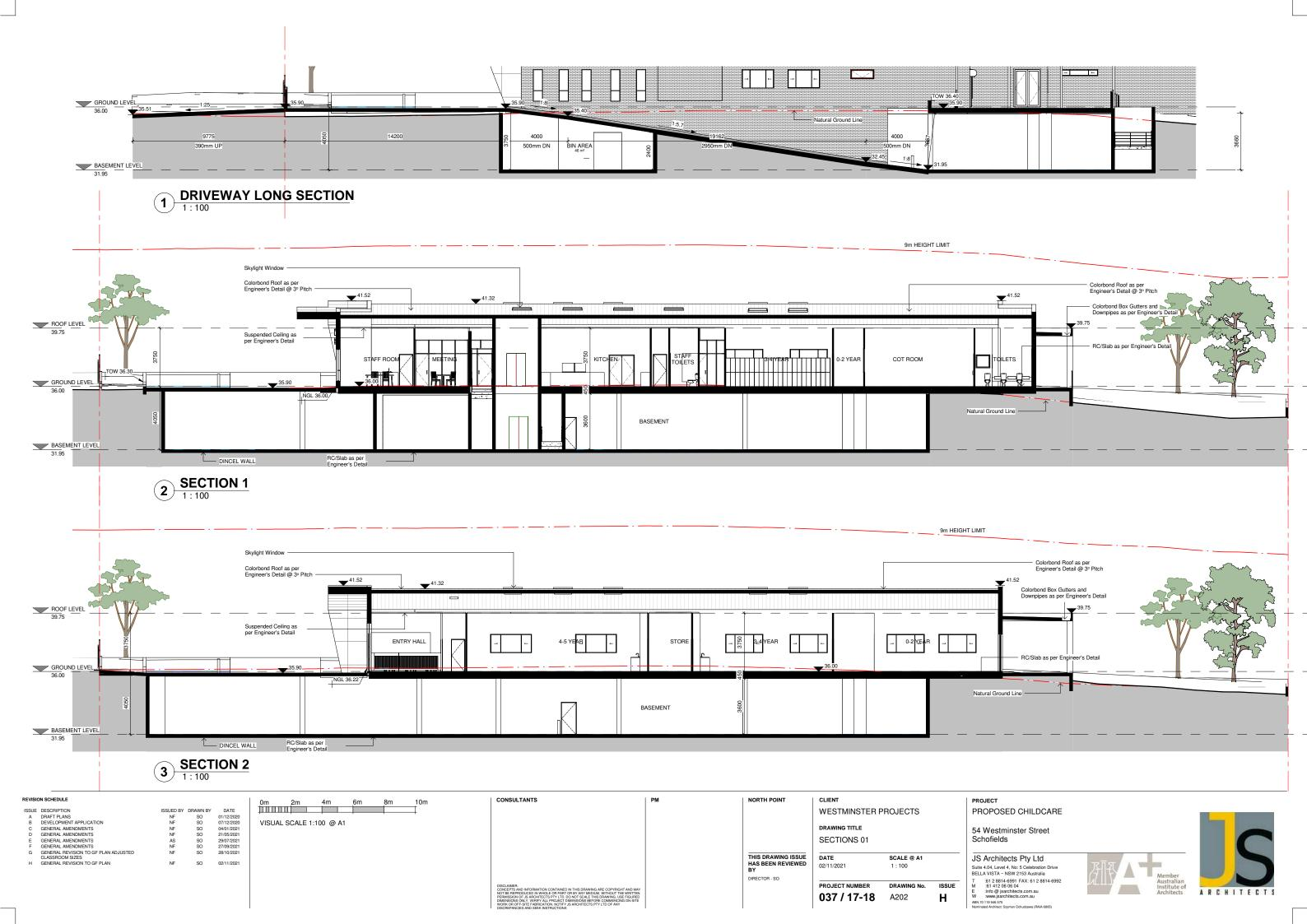


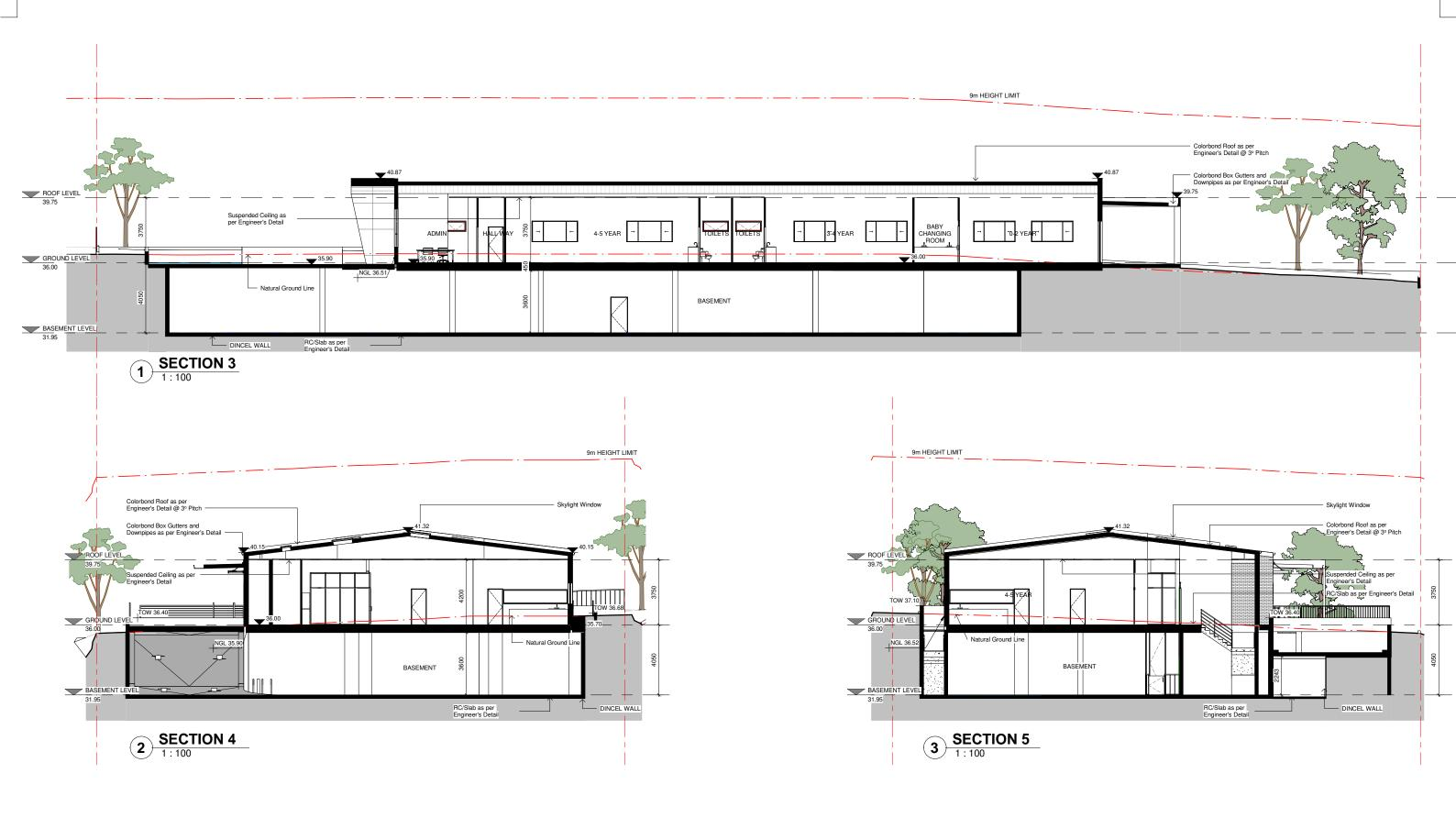

















SHADOW DIAGRAM @ 9am 21st JUNE

REVISION SCHEDULE A DRAFT PLANS
B DEVELOPMENT APPLICATION
C GENERAL AMENDMENTS
D GENERAL AMENDMENTS
E GENERAL AMENDMENTS
G GENERAL AMENDMENTS
G GENERAL AMENDMENTS
G GENERAL BANDMENTS
G GENERAL BANDMENTS
G GENERAL REVISION TO GF PLAN ADJUSTED CLASSROOM SIZES
H GENERAL REVISION TO GF PLAN

0m 4m 8m 12m VISUAL SCALE 1:200 @ A1

CONSULTANTS

NORTH POINT



THIS DRAWING ISSUE HAS BEEN REVIEWED BY

DIRECTOR - SO

WESTMINSTER PROJECTS

DRAWING TITLE SHADOW DIAGRAM 01

DATE 02/11/2021 SCALE @ A1 PROJECT NUMBER DRAWING No. **037 / 17-18** A300

PROPOSED CHILDCARE

54 Westminster Street Schofields

JS Architects Pty Ltd

Suite 4.04, Level 4, No.: 5 Celebration Drive BELLA VISTA ~ NSW 2153 Australia T ... 61 2 8814-6991 FAX: 61 2 8814-6992 M ... 61 412 06 60 04 E ... info @ jsarchitects.com.au W ... www.jsarchitects.com.au ABN 70 119 48 575





1 SHADOW DIAGRAM @ 10am 21st JUNE

REVISION SCHEDULE ISSUE DESCRIPTION
A DRAFT PLANS
B DEVELOPMENT APPLICATION
C GENERAL AMENDMENTS
D GENERAL AMENDMENTS
E GENERAL AMENDMENTS
F GENERAL AMENDMENTS
G GENERAL AMENDMENTS
G GENERAL RAMENDMENTS
G GENERAL REVISION TO GF PLAN ADJUSTED CLASSROOM SIZES
H GENERAL REVISION TO GF PLAN

0m 4m 8m 12m VISUAL SCALE 1:200 @ A1

CONSULTANTS





THIS DRAWING ISSUE HAS BEEN REVIEWED BY DIRECTOR - SO

WESTMINSTER PROJECTS DRAWING TITLE

SHADOW DIAGRAM 02 **DATE** 02/11/2021 SCALE @ A1

PROJECT NUMBER DRAWING No. **037 / 17-18** A301

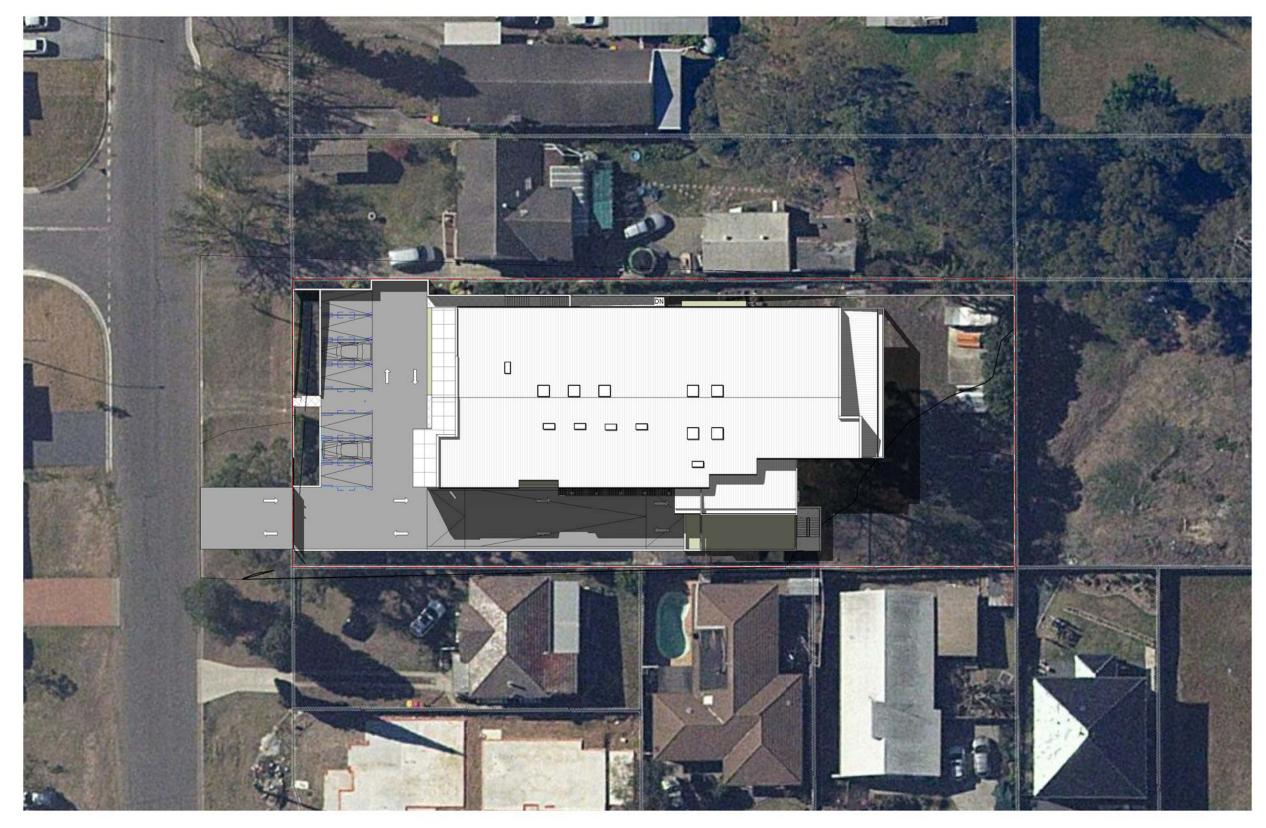
PROPOSED CHILDCARE

54 Westminster Street Schofields


JS Architects Pty Ltd

Suite 4.04, Level 4, No.: 5 Celebration Drive BELLA VISTA ~ NSW 2153 Australia T ... 61 2 8814-6991 FAX: 61 2 8814-6992 M ... 61 412 06 60 04 E ... info @ jsarchitects.com.au W ... www.jsarchitects.com.au ABN 70 119 48 575





1 SHADOW DIAGRAM @ 11am 21st JUNE 1:200



0m 4m 8m 12m 16m 20m



ISCLAMER:
CONCEPTS AND INFORMATION CONTAINED IN THIS DRAWING ARE COPYRIGHT AND MAY
OTBE REPRODUCED IN WHICLE OR PART OR BY ANY MEDIUM, WITHOUT THE WRITTEN
FRIMSSION OF AS ARCHITECTS FPY LTD, DO ANY SCALE THIS DRAWING, USE FIGURED
FROM THE PROPERTY OF A STATE OF THE PROPERTY OF A STATE
ON ON STATE OF THE PROPERTY OF A SHAPE HERE OF THE TOP A STATE
ON ON OFFICE AND A STATE OF THE PROPERTY OF THE PART OF THE PROPERTY OF THE PART OF THE P



THIS DRAWING ISSUE HAS BEEN REVIEWED BY
DIRECTOR - SO

SHADOW DIAGRAM 03

DATE SCALE 02/11/2021 1:200

DATE SCALE @ A1 1:200

PROJECT NUMBER DRAWING No. 037 / 17-18 A302

WESTMINSTER PROJECTS

DRAWING TITLE

PROJECT PROPOSED CHILDCARE

54 Westminster Street Schofields

Schottelds

JS Architects Pty Ltd

Suite 4.04, Level 4, No. 5 Celebration Drive

BELLA VISTA - NSW 2153 Australia

T . 612 8814-6991 FAX: 612 8814-6992

M . 561 412 06 06 04

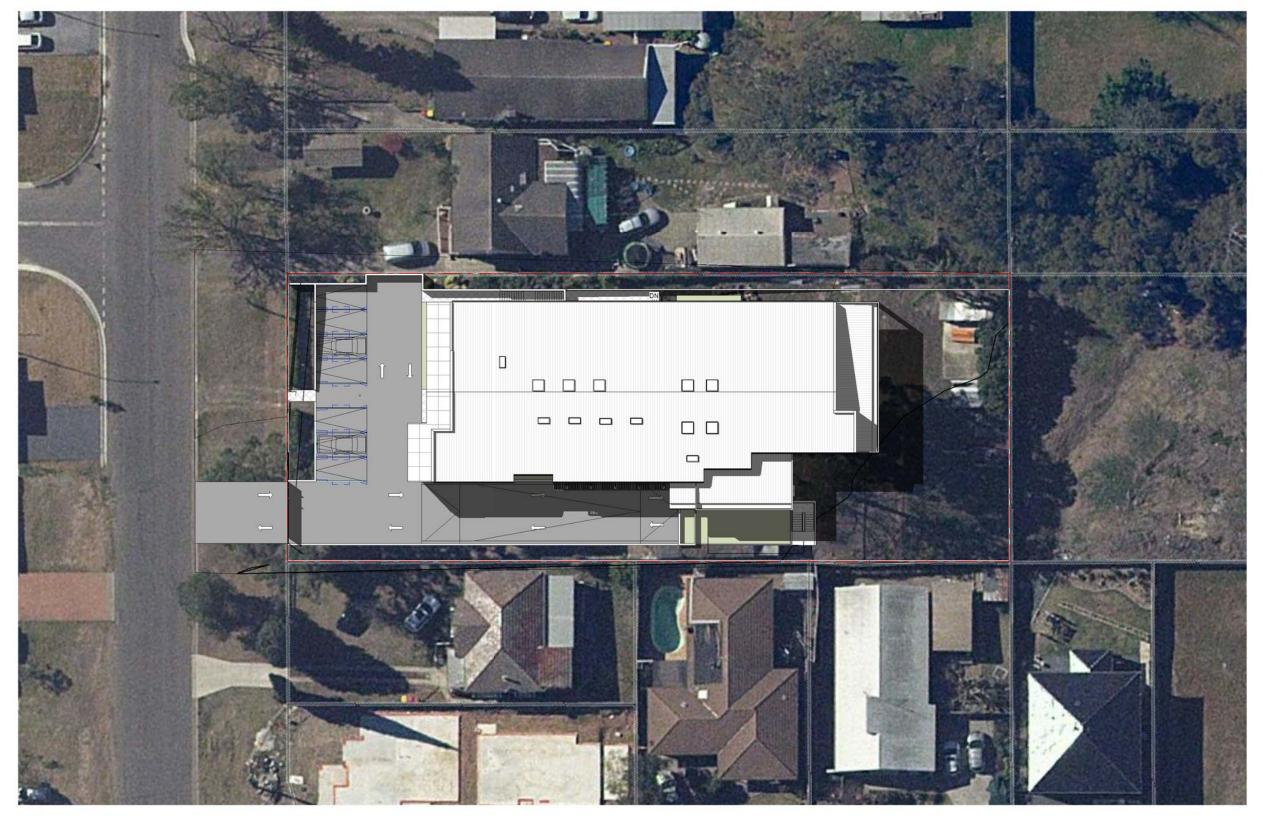
E . info @ jsarchitects.com.au

W . www.ysarchitects.com.au


Autor 70 119846 755







1 SHADOW DIAGRAM @ 12pm 21st JUNE 1:200



0m 4m 8m 12m VISUAL SCALE 1:200 @ A1





THIS DRAWING ISSUE HAS BEEN REVIEWED BY DIRECTOR - SO

WESTMINSTER PROJECTS DRAWING TITLE SHADOW DIAGRAM 04

DATE 02/11/2021	1:200		
PROJECT NUMBER	DRAWING No.	ISSUE	
037 / 17-18	A303	Н	

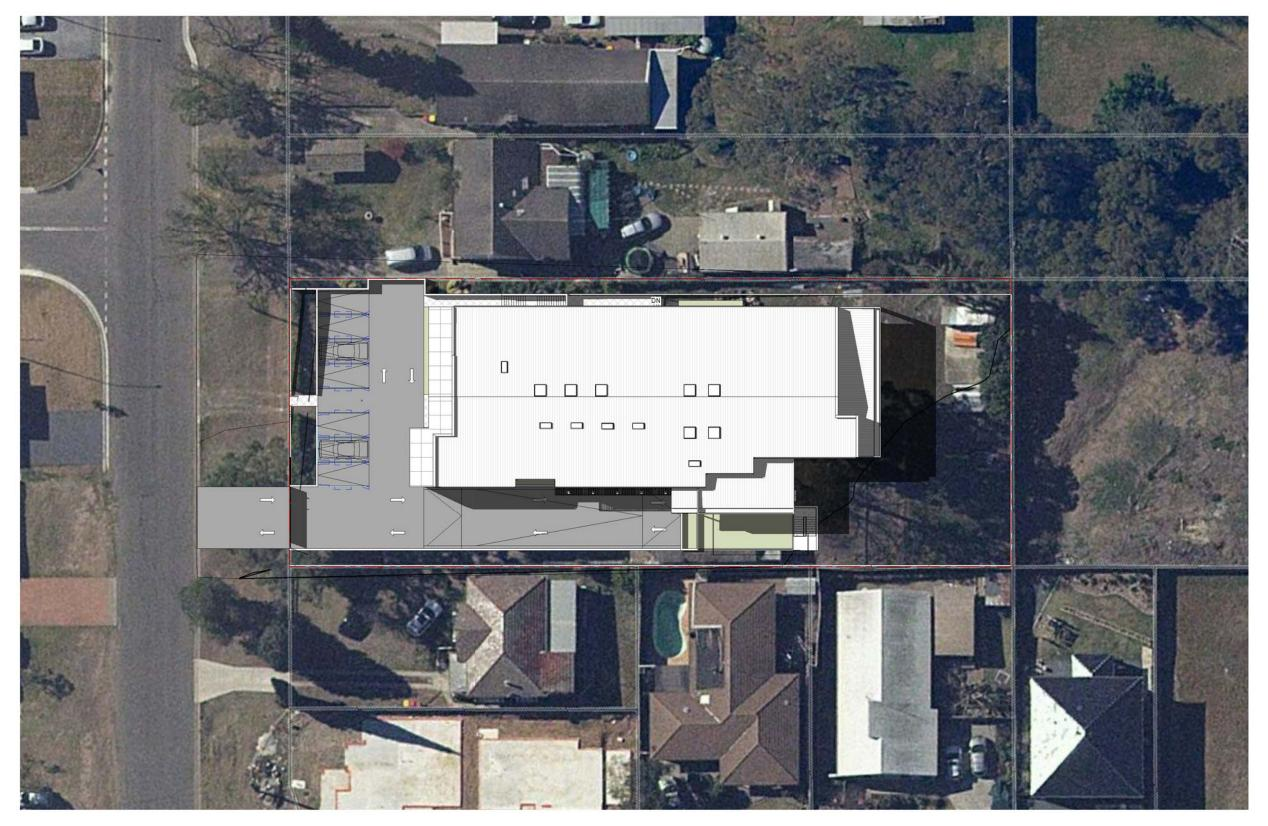
PROPOSED CHILDCARE

54 Westminster Street Schofields


Suite 4.04, Level 4, No: 5 Celebration Drive
BELLA VISTA - NSW 2153 Australia
T : .612 8814-6991 FAX: 61 2 8814-6992
M : .61 412 06 06 04
W : .61 112 06 06 06
W : .61 112 06
W : .61 1







1 SHADOW DIAGRAM @ 1pm 21st JUNE



0m 4m 8m 12m 16m 20m





THIS DRAWING ISSUE
HAS BEEN REVIEWED
BY
DIRECTOR - SO

WESTMINSTER PROJECTS DRAWING TITLE SHADOW DIAGRAM 05

DATE SCALE @ A1 02/11/2021 1:200

02/11/2021	1:200	
PROJECT NUMBER	DRAWING No.	ISSUE
037 / 17-18	A304	Н

PROPOSED CHILDCARE

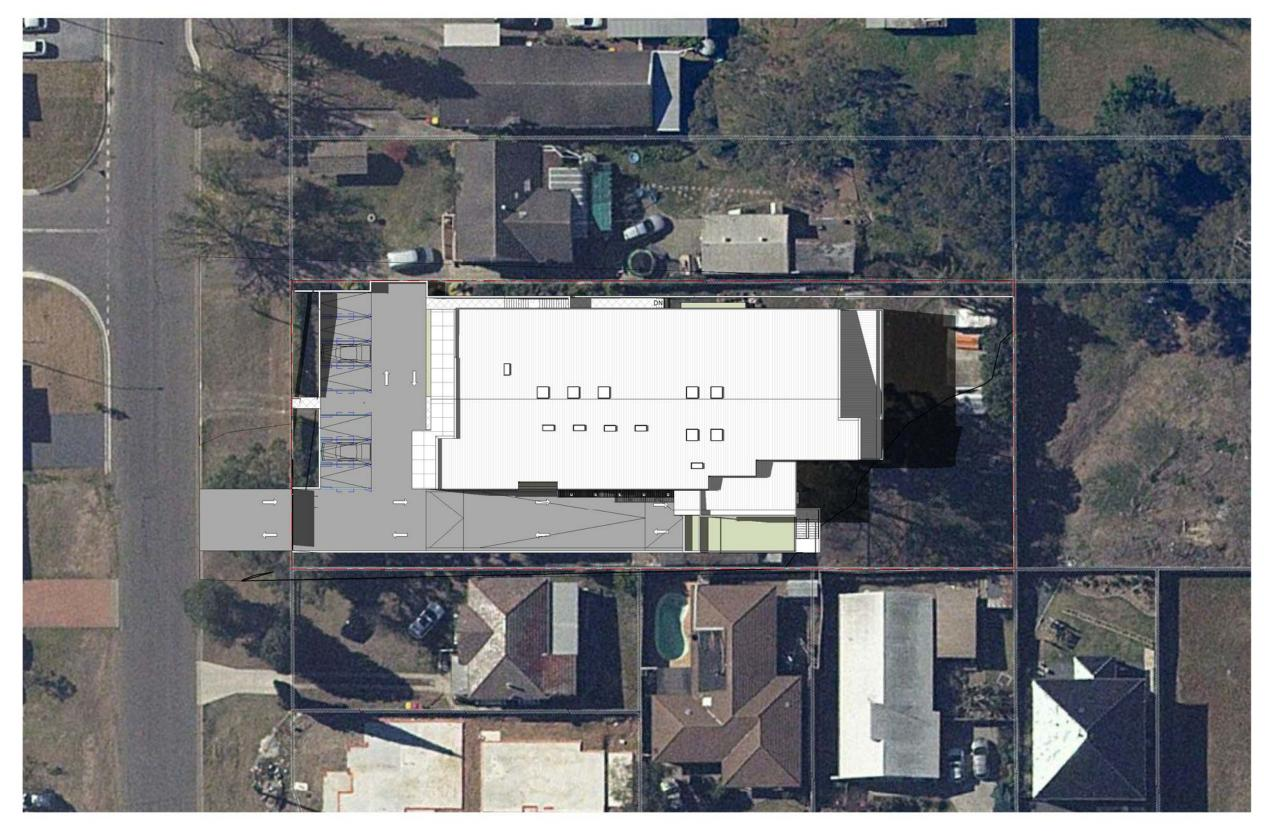
54 Westminster Street Schofields

JS Architects Pty Ltd

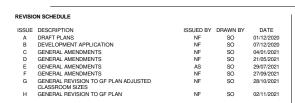
JS Architects Pty Lto
Suite 4.04, Level 4, No. 5 celebration Drive
BELLA VISTA - NSW 2153 Australia
T :81 2 8914-9991 FAX: 61 2 8814-6992
M :61 412 96 96 Av.
M :61 412 96 96 Av.
W :www.jsarchitects.com.au
W :www.jsarchitects.com.au
8487 to 118-98-95







SHADOW DIAGRAM @ 2pm 21st JUNE



0m 4m 8m 12m VISUAL SCALE 1:200 @ A1





THIS DRAWING ISSUE HAS BEEN REVIEWED BY DIRECTOR - SO

WESTMINSTER PROJECTS DRAWING TITLE SHADOW DIAGRAM 06

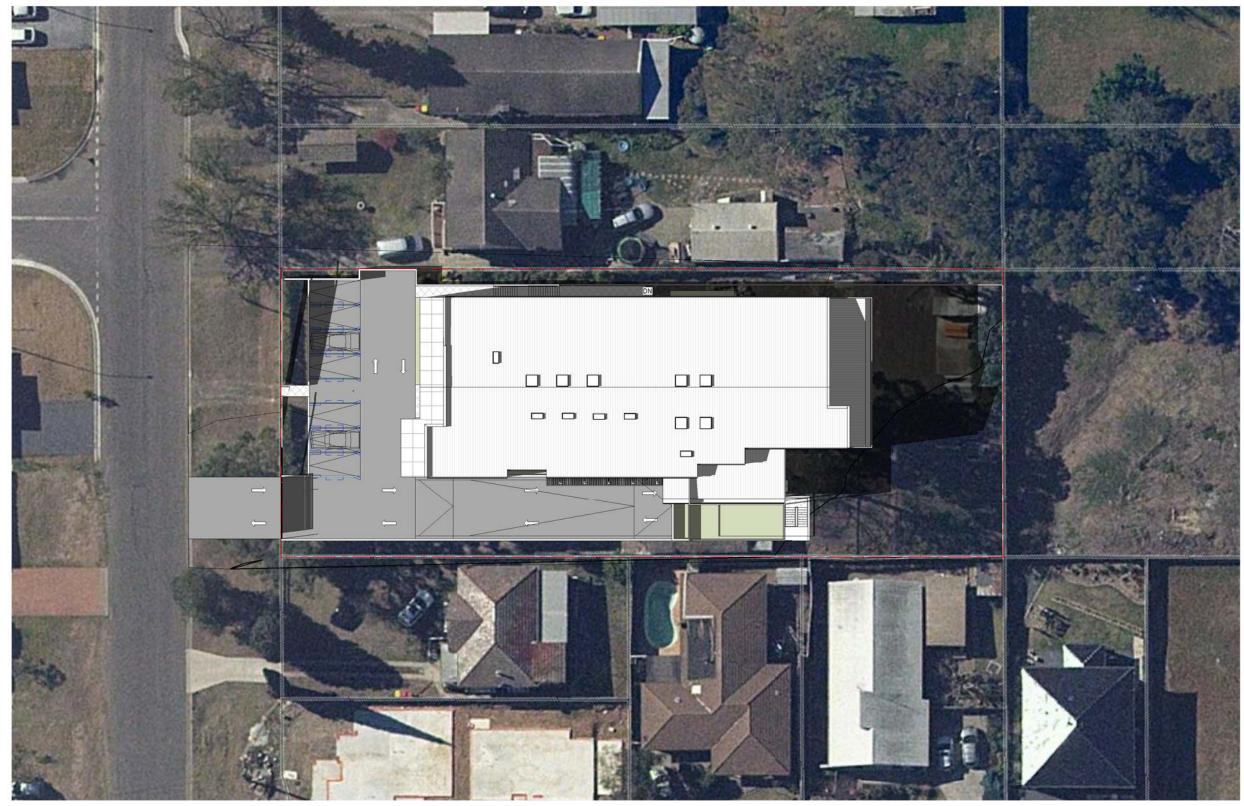
02/11/2021	1 : 200	
PROJECT NUMBER	DRAWING No.	ISSUE
037 / 17-18	A305	Н

PROPOSED CHILDCARE

54 Westminster Street Schofields







1 SHADOW DIAGRAM @ 3pm 21st JUNE

REVISION SCHEDULE ISSUE DESCRIPTION
A DRAFT PLANS
B DEVELOPMENT APPLICATION
C GENERAL AMENDMENTS
D GENERAL AMENDMENTS
E GENERAL AMENDMENTS
F GENERAL AMENDMENTS
G GENERAL AMENDMENTS
G GENERAL RAMENDMENTS
G GENERAL REVISION TO GF PLAN ADJUSTED CLASSROOM SIZES
H GENERAL REVISION TO GF PLAN

0m 4m 8m 12m 16m VISUAL SCALE 1:200 @ A1

CONSULTANTS



THIS DRAWING ISSUE HAS BEEN REVIEWED BY DIRECTOR - SO

DATE 02/11/2021

WESTMINSTER PROJECTS DRAWING TITLE SHADOW DIAGRAM 07

SCALE @ A1

PROJECT NUMBER DRAWING No. **037 / 17-18** A306

PROPOSED CHILDCARE


54 Westminster Street Schofields

JS Architects Pty Ltd Suite 4.04, Level 4, No.: 5 Celebration Drive BELLA VISTA ~ NSW 2153 Australia T ... 61 2 8814-6991 FAX: 61 2 8814-6992 M ... 61 412 06 60 04 E ... info @ jsarchitects.com.au W ... www.jsarchitects.com.au ABN 70 119 48 575













THIS DRAWING ISSUE HAS BEEN REVIEWED BY DIRECTOR - SO

WESTMINSTER PROJECTS DRAWING TITLE MATERIALS & FINISHES

DATE SCALE @ A1 02/11/2021

02/11/2021		
PROJECT NUMBER	DRAWING No.	ISSUE
037 / 17-18	A400	Н

PROJECT

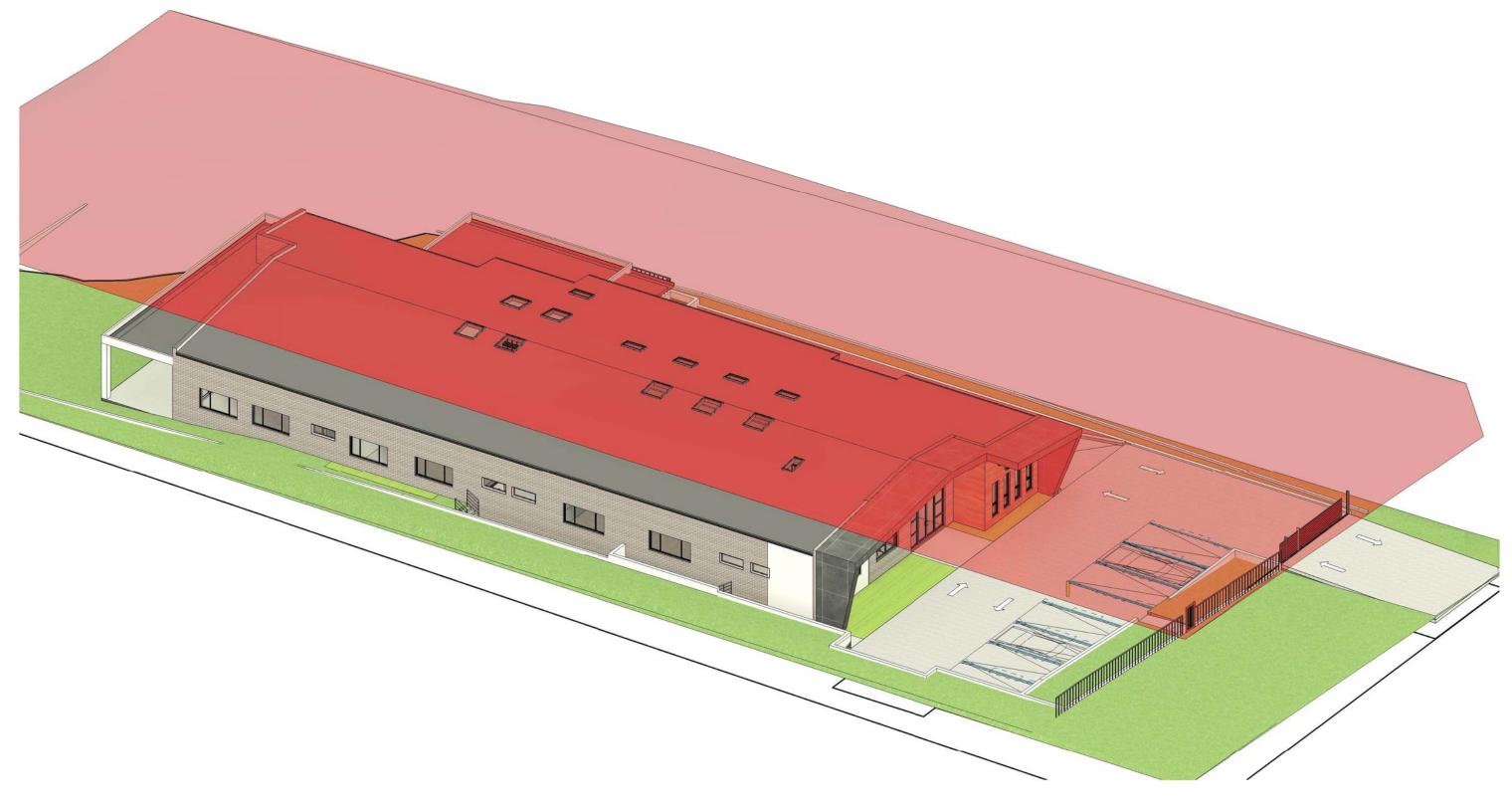
PROPOSED CHILDCARE

54 Westminster Street Schofields

JS Architects Pty Ltd
Suite 4.04, Level 4, No: 5 Celebration Drive
BELLA VISTA - NSW 2153 Australia
T : \$1 2814-6991 FAX: 61 2814-6992
M : \$1 412 09 09 4
E : info @ jaserhitects.com.au
W : www.ysarchitects.com.au
AN 70 19 945 575
Nominated Architect: Szymen Odhudzawa (RMA 6885)







9m HEIGHT LIMIT DIAGRAM

	NI OUNEDULE				
ISSUE	DESCRIPTION	ISSUED BY	DRAWN BY	DATE	
Α	DRAFT PLANS	NF	SO	01/12/2020	
В	DEVELOPMENT APPLICATION	NF	SO	07/12/2020	
С	GENERAL AMENDMENTS	NF	SO	04/01/2021	
D	GENERAL AMENDMENTS	NF	SO	21/05/2021	
E	GENERAL AMENDMENTS	AS	SO	29/07/2021	
F	GENERAL AMENDMENTS	NF	SO	27/09/2021	
G	GENERAL REVISION TO GF PLAN ADJUSTED CLASSROOM SIZES	NF	SO	28/10/2021	
Н	GENERAL REVISION TO GF PLAN	NF	SO	02/11/2021	

CONSULTANTS

NORTH POINT WESTMINSTER PROJECTS DRAWING TITLE 9m HEIGHT LIMIT DIAGRAM

THIS DRAWING ISSUE HAS BEEN REVIEWED BY **DATE** 02/11/2021

DIRECTOR - SO

SCALE @ A1 PROJECT NUMBER DRAWING No. ISSUE **037 / 17-18** A401

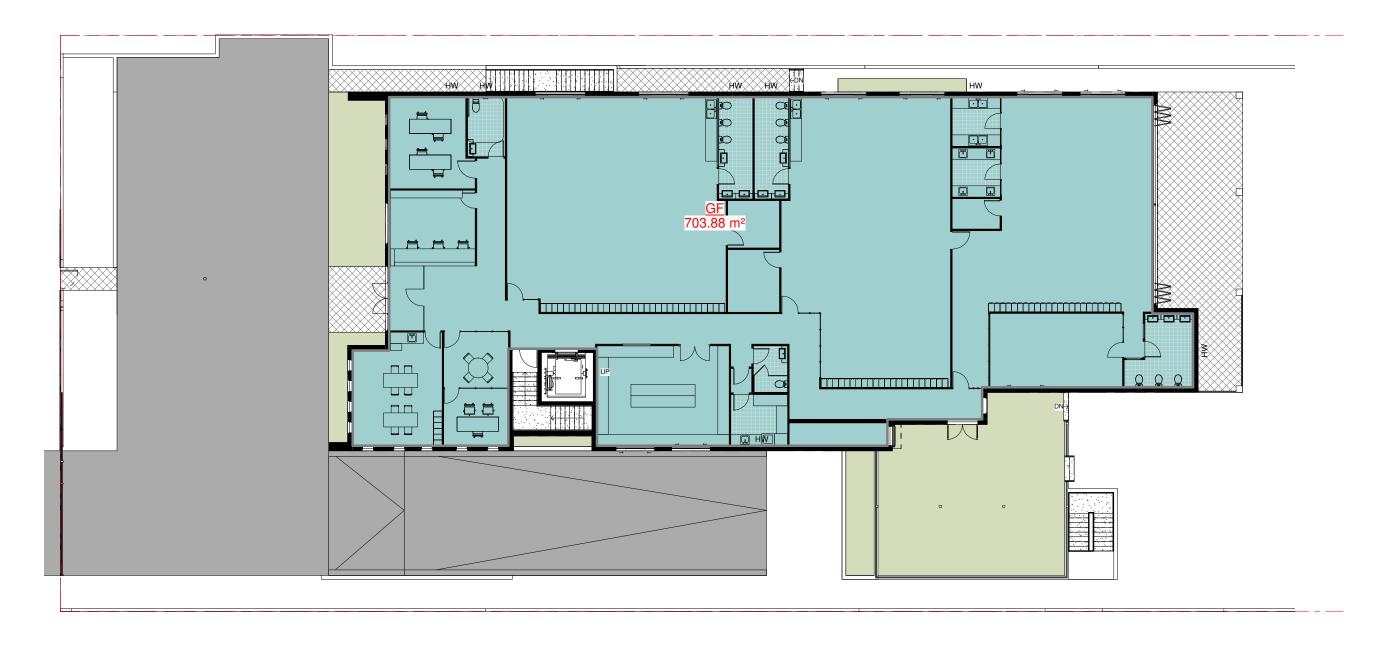
PROPOSED CHILDCARE

54 Westminster Street Schofields

JS Architects Pty Ltd
Suite 4.04, Level 4, No: 5 Celebration Drive
BELLA VISTA ~ NSW 2153 Australia
T :612 8814-6991 FAX: 612 8814-6992
M :51 412 06 06 04
info @ jarchitects.com.au
www.jarchitects.com.au




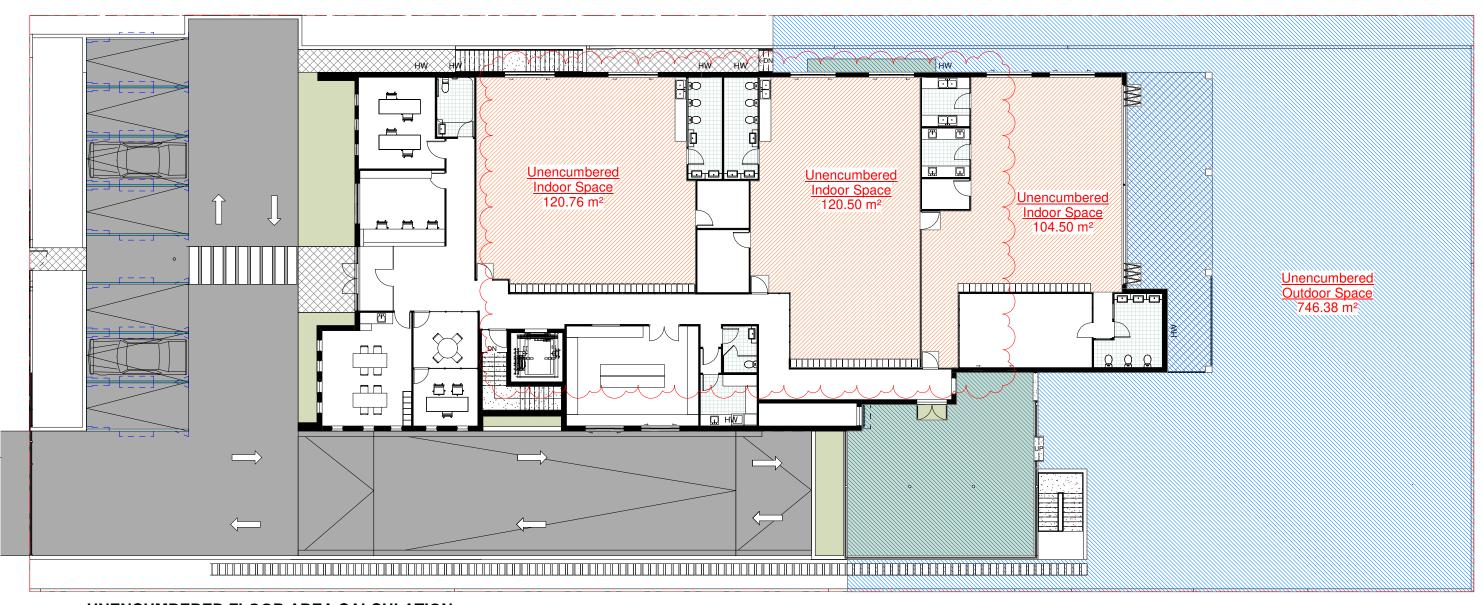




1) FLOOR AREA DIAGRAM GF

CHILDCARE AREA CALCULATION TABLE			
Name	Area		
GF	703.88 m ²		





1 UNENCUMBERED FLOOR AREA CALCULATION 1:100

UNENCUMBERED AREA CALCULATION TABLE					
Floor Level	Kids Age Groups	Name	Proposed Area	KID NO.	REQUIRED AREA
	•	•			
GROUND LEVEL	0-2 YEAR	Unencumbered Indoor Space	104.50 m ²	32	104.00 m ²
GROUND LEVEL	3-4 YEAR	Unencumbered Indoor Space	120.50 m ²	37	120.25 m ²
GROUND LEVEL	4-5 YEAR	Unencumbered Indoor Space	120.76 m ²	37	120.25 m ²
	•		345.76 m ²		344.50 m ²
GROUND LEVEL	OUTDOOR	Unencumbered Outdoor Space	746.38 m ²	106	742.00 m ²
	•	•	746.38 m ²		742.00 m ²

REVISIO	ON SCHEDULE			
ISSUE	DESCRIPTION	ISSUED BY	DRAWN BY	DATE
Α	DRAFT PLANS	NF	SO	01/12/2020
В	DEVELOPMENT APPLICATION	NF	SO	07/12/2020
С	GENERAL AMENDMENTS	NF	SO	04/01/2021
D	GENERAL AMENDMENTS	NF	SO	21/05/2021
E	GENERAL AMENDMENTS	AS	SO	29/07/2021
F	GENERAL AMENDMENTS	NF	SO	27/09/2021
G	GENERAL REVISION TO GF PLAN ADJUSTED CLASSROOM SIZES	NF	SO	28/10/2021
н	GENERAL REVISION TO GF PLAN	NF	SO	02/11/2021

VISUAL SCALE 1:100 @ A1





DIRECTOR - SO

WESTMINSTER PROJECTS DRAWING TITLE DATE

PROJECT NUMBER

UNENCUMBERED FLOOR AREA CALCULATION SCALE @ A1

037 / 17-18 A403

DRAWING No.

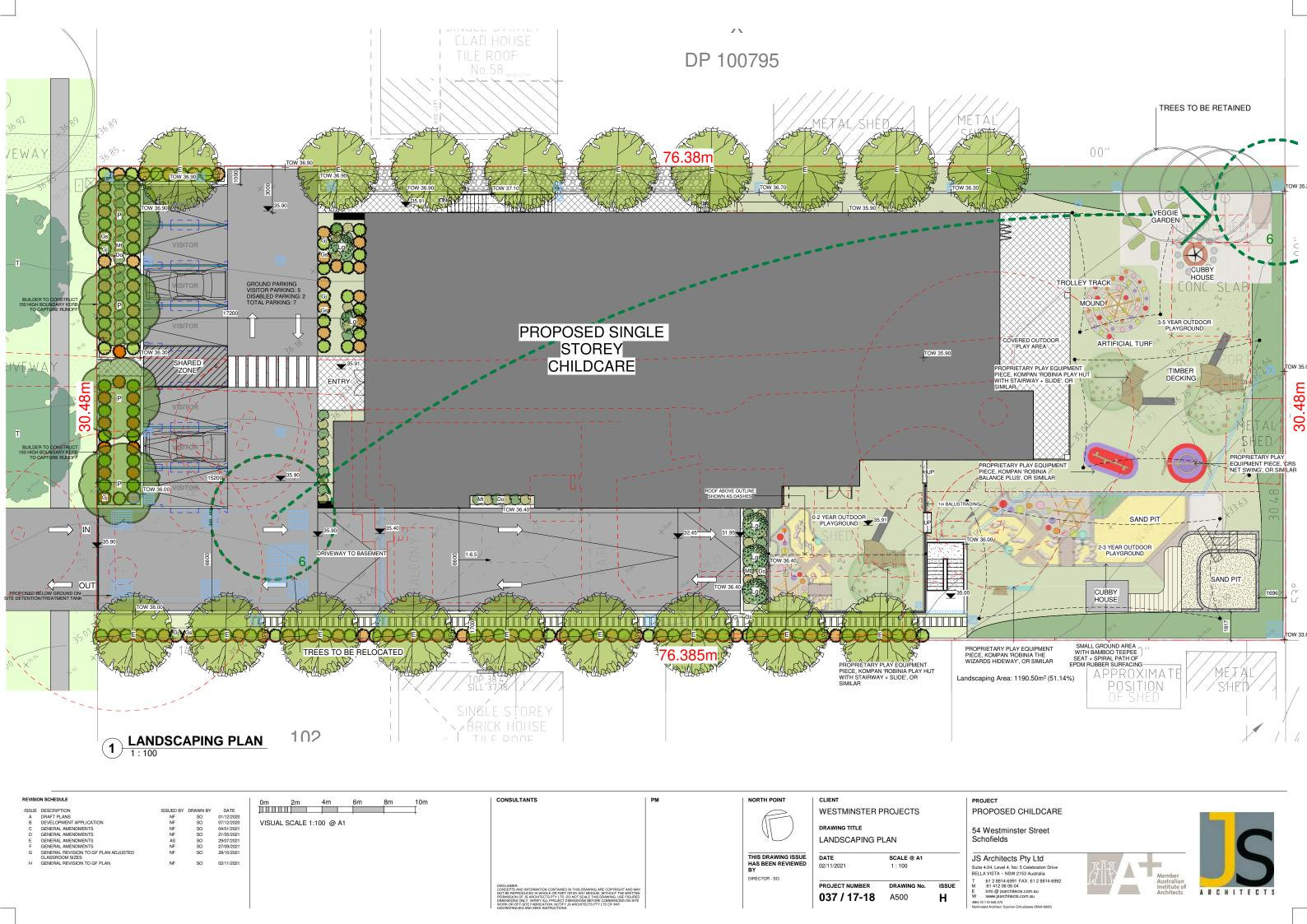
JS Architects Pty Ltd Suite 4.04, Level 4, No: 5 Celebration Drive BELLA VISTA ~ NSW 2153 Australia :61 2 8814-6991 FAX: 61 2 8814-6992 :61 412 06 06 04 :info @ jsarchitects.com.au :www.jsarchitects.com.au


PROPOSED CHILDCARE

54 Westminster Street Schofields







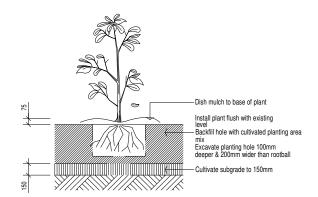




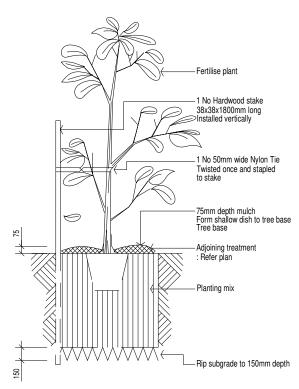
LAY A SINGLE COARSE OF PAVING BHILKS IN A WURD TO LIVE AS SHOWN ON THE PLAN.
THE EDGES ARE TO BE LAID IN EVEN CURVES AND STRAIGHT LINE AS SHOWN ON THE PLAN.
WHERE TIGHT CURVES ARE SHOWN USE HALF BRICKS TO SHOW A MORE EVEN CURVE. THE TOP



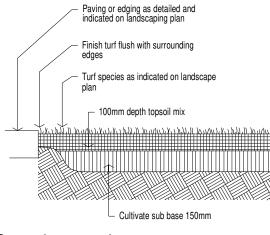
KS ARE TO BE MAINTAINED FOR A PERIOD OF THREE MONTHS FROM THE DATE OF PRACTICAL LUDES ALL WATERING, WEEDING, SPRAYING AND RE-MULCHING NECESSARY TO ACHIEVE NY DEFECTS WHICH ARISE DURING THIS ERRICO ARE TO BE RECIFIED IMMEDIATELY ANY PLANTS HIGH FAIL DURING THIS OF BEREFACED AT NO ADDITIONAL COST.



Planting in garden beds Detail. Not.To.Scale.



15 - 35 litre Tree planting Detail. Not. To. Scale.



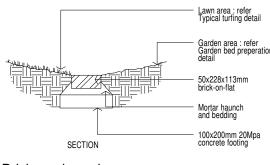
Ground preparation Grassed area: turf using imported topsoil Detail. Not.To.Scale.



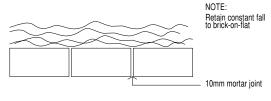


Mt

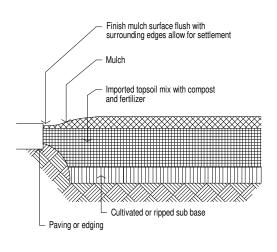




Brick garden edge Detail. Not. To. Scale.



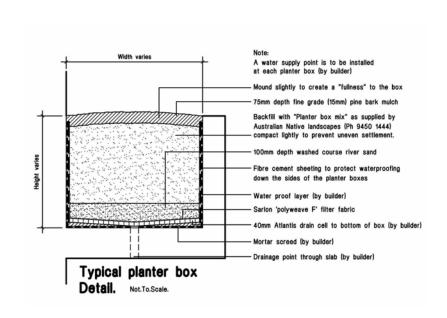
PLAN



Detail. Ground preparation Planting area using imported topsoil

DIRECTOR - SO

Not.To.Scale.



REVISIO	ON SCHEDULE			
ISSUE	DESCRIPTION	ISSUED BY	DRAWN BY	DATE
Α	DRAFT PLANS	NF	SO	01/12/202
В	DEVELOPMENT APPLICATION	NF	SO	07/12/202
С	GENERAL AMENDMENTS	NF	SO	04/01/202
D	GENERAL AMENDMENTS	NF	SO	21/05/202
E	GENERAL AMENDMENTS	AS	SO	29/07/202
F	GENERAL AMENDMENTS	NF	SO	27/09/202
G	GENERAL REVISION TO GF PLAN ADJUSTED CLASSROOM SIZES	NF	SO	28/10/202
н	GENERAL REVISION TO GE REAN	NE	90	02/11/202

CONSULTANTS



THIS DRAWING ISSUE HAS BEEN REVIEWED BY DATE SCALE @ A1 PROJECT NUMBER DRAWING No. **037 / 17-18** A501

PROPOSED CHILDCARE

54 Westminster Street Schofields

JS Architects Pty Ltd Suite 4.04, Level 4, No: 5 Celebration Drive BELLA VISTA ~ NSW 2153 Australia :61 2 8814-6991 FAX: 61 2 8814-6992 :61 412 06 06 04





LANDSCAPING SPECIFICATION:

1: SITE PREPARATION

PRIOR TO THE COMMENCEMENT OF ANY SITE LANDSCAPE WORKS, REMOVE ALL BUILDING RUBBISH AND DEBRIS FROM THE SITE, REMOVE ALL WEED GROWTH AND UNWANTED REMNANT PLANT MATERIAL. DO NOT BURY SURPLUS BUILDING MATERIAL ON THE SITE. FORM UP ALL GROUND SURFACES, ALLOWING FOR GRADES FOR DRAINAGE AS REQUIRED, AND TO LEVELS ALLOWING FOR LANDSCAPE PREPARATION AND FINISHES TO PROCEED. ALLOW FOR SUPPLEMENTARY AND INTRODUCED TOPSOILS AS LATER SPECIFIED, TO ACHIEVE FINISHED LEVELS. BUILD UP, AND / OR REDUCE FORMATION LEVELS TO ENABLE LANDSCAPE FINISHES TO BE FINISHED OFF FLUSH WITH PITS, PATHWAYS, KERBS, AND GARDEN EDGING. PRIOR TO THE COMMENCEMENT OF ANY SITE LANDSCAPE WORKS, REMOVE ALL BUILDING RUBBISH AND DEBRIS FROM THE SITE, REMOVE ALL WEED GROWTH AND UNWANTED REMNANT PLANT MATERIAL. DO NOT BURY SURPLUS BUILDING MATERIAL ON THE SITE. FORM UP ALL GROUND SURFACES, ALLOWING FOR GRADES FOR DRAINAGE AS REQUIRED, AND TO LEVELS ALLOWING FOR LANDSCAPE PREPARATION AND FINISHES TO PROCEED. ALLOW FOR SUPPLEMENTARY AND INTRODUCED TOPSOILS AS LATER SPECIFIED, TO ACHIEVE FINISHED LEVELS. BUILD UP, AND / OR REDUCE FORMATION LEVELS TO ENABLE LANDSCAPE FINISHES TO BE FINISHED OFF FLUSH WITH PITS, PATHWAYS, KERBS, AND GARDEN EDGING.

TO GARDEN AREAS, INCLUDING MULCHED ZONES AROUND TREES IN LAWN, INCLUDING STREET TREES, DEEP RIP AND CULTIVATE ALL MATERIAL, AS FOUND, TO A MEAN DEPTH OF 300 MM. TO LAWN AREAS, REDUCE RIPPING AND CULTIVATION TO A DEPTH OF 100 MM. ALL CULTIVATED MATERIAL SHALL BE REDUCED TO A FINE TILTH; IN THE PROCESS OF CULTIVATION, REMOVE ALL STONES AND EXCESS CLAY UNDER BURDEN SUFFICIENT TO ALLOW FOR INTRODUCED TOPSOIL SPECIFIED BELOW.

TO GARDEN AREAS, SUPPLEMENT CULTIVATED SOILS WITH INTRODUCED TOPSOIL MIX COMPRISING 40% COARSE RIVER SAND, 30% COMPOSTED HARDWOOD FINES, OR EQUAL COMPOSTING, AND 30% FINE LOAM. IMPORTED TOPSOIL SHALL HAVE A PH IN THE RANGE 5.5 -7.0. THIS IMPORTED MATERIAL SHALL BE ADDED TO GARDEN AREAS AT A RATE OF THE EQUIVALENT OF A 100 MM THICK LAYER OF MATERIAL PLACED OVER THE WHOLE OF THE CULTIVATED AREA. INTRODUCED MATERIAL SHALL BE MIXED INTO CULTIVATED SITE SOIL TO CREATE A MIX OF SITE AND IMPORTED SOIL, TO A MEAN DEPTH OF 300 MM. ALL BUILDING UP TO LEVELS OR BULK FILL SHALL BE CARRIED OUT IN INTRODUCED MATERIAL.

NOTE: WHERE MULCHED BEDS ARE TO BE FORMED AROUND AN EXISTING TREE, OR GROUP OF EXISTING TREES, PREPARATION SHALL BE LIMITED TO THE FOLLOWING WORKS:

- A) WITHIN THE CRITICAL ROOT ZONE, (IE A DISTANCE FROM THE TREE HAVING A RADIUS 5 TIMES THE TRUNK DIAMETER) REMOVE ALL WEED AND GRASS GROWTH.
- B) LIMIT CULTIVATION TO A DEPTH OF 150MM, AND CARRY OUT ALL CULTIVATION WORKS BY HAND
- ENSURING THAT MAJOR TREE ROOTS NEAR THE SURFACE ARE NOT DAMAGED. C) SOIL SUPPLEMENTATION SHALL BE LIMITED TO ADDITION OF GYPSUM ONLY.
- D) MULCH AS LATER SPECIFIED.
- E) PLANTING WITHIN THE CRITICAL ROOT ZONE SHALL BE LIMITED TO NATIVE GRASSES AND GROUND COVERS ONLY; PLANTING WORKS SHALL BE CARRIED OUT BY HAND, WITH NO DISTURBANCE OF THE PRIMARY ROOT STRUCTURE OF EXISTING TREES.

2: TURFING:

AREAS TO BE TURFED SHALL BE GRADED AFTER CULTIVATION TO CREATE AN EVEN SURFACE READY TO RECEIVE SCREEDING AND TURE, AS SPECIFIED BELOW. IN GRADING, ALLOW FOR ALL FALLS TO DRAINAGE OUTLETS AS REQUIRED TO ALLOW FOR FREE DRAINAGE OF THE TURFED ZONES, AND FOR DRAINAGE TO PITS, AS REQUIRED. FOLLOWING GRADING, PROVIDE AND LAY A SCREEDED TOPSOIL MIX COMPRISING 50% LOAM, 40% COARSE SAND AND 10% DRIED AND SHREDDED FOWL MANURE.

SCREEDING SHALL BE LAID TO A MEAN DEPTH OF 20 MM AND SHALL BE SCREED BOARD LEVELLED TO AN EVEN SURFACE, AND TO REQUIRED FALLS, READY TO RECEIVE TURF. DAMP DOWN WITH A FINE SPRAY IMMEDIATELY PRIOR TO THE PLACEMENT OF TURF.

TURF SHALL BE CT - 2 COUCH, SUPPLIED AS ROLLS, PLACED WITHOUT JOINTS IN THE PREPARED SCREED MATERIAL. DEEP WATER TURF IMMEDIATELY FOLLOWING PLACEMENT, AND LIGHT ROLL SURFACE FOLLOWING WATERING, LEVELLING OUT ANY UNEVEN ZONES.

3: EDGING:

EDGING TO TURFED AND / OR GRAVEL PAVED AREAS, WHERE THEY ABUT GARDEN AREAS SHALL BE SELECTED CLAY PAVER. BRICKS ARE TO BE LAID IN A CONTINUOUS MORTAR BED OF SUFFICIENT DEPTH THE PREVENT HORIZONTAL DISTORTION AND HAUNCHED TO PREVENT LATERAL MOVEMENT OF EDGING. LAY BRICKS WITH FLUSHED MORTAR JOINTS. EDGING SHALL BE FINISHED FLUSH WITH ADJACENT TURF. WHERE ANY LENGTH OF EDGING EXCEEDS 6 METRES PROVIDE FULL EXPANSION JOINTS (EDGING AND BEDDING) AT 6M CENTRES.

4: PLANTING:

PLANT OUT ALL PLANT MATERIALS TO THE SET OUT NOTED ON THE DRAWINGS, AND TO THE QUANTITY, SIZE AND SPECIES SCHEDULED. REMOVE ALL PLANTS FROM NURSERY CONTAINERS, DIG OUT PLANTING HOLES TO THE DEPTH OF THE CONTAINER, PLUS 25 MM, AND TO DOUBLE THE DIAMETER OF THE CONTAINER. TYPICALLY PLACE PLANTS 20 - 25 BELOW ADJACENT FINISHED GROUND LEVEL, AND BACK FILL ALLOWING FOR NO VOIDS, AND TO FORM LOCALIZED DISHING AROUND EACH PLANT. PLACE PLANTS INTO DAMPED SOIL, AND DEEP WATER IMMEDIATELY FOLLOWING PLANTING.

MULCH ALL PLANTER AREAS WITHIN 24 HOURS OF PLANTING, TAKING CARE THAT MULCH IS PLACED FREE FROM PLANT STEMS.

VEGETATIVE MULCH SHALL COMPRISE WEED FREE LEAF LITTER MATERIAL LAID TO A MEAN DEPTH OF 75 MM. GRAVEL MULCH SHALL BE NEPEAN RIVER GRAVEL OR APPROVED EQUAL ROUNDED RIVER GRAVEL, GRADED TO PASS 12MM AND 6MM (MAX / MIN) SIEVE AND PLACED IN A LAYER 40MM THICK.

5: STAKING AND TYING:

STAKE AND TIE ALL PLANTS SCHEDULED, AND ALL PLANTS SUPPLIED IN 25 LITRE, OR GREATER SIZE CONTAINERS. STAKES SHALL BE 37 X 37 X 1800 LONG HARDWOOD STAKES, 1800 LONG, AND EMBEDDED 400 MM. TIES SHALL BE HESSIAN, OR EQUAL NON - ABRASIVE MATERIAL, SECURELY FIXED TO STAKES. AND LOOPED AROUND PLANT STEMS IN A FIGURE OF EIGHT PATTERN. TIES SHALL BE SET AT THE APPROXIMATE HALF HEIGHT OF EACH PLANT, AND SHALL BE ADJUSTED SUCH THAT LATERAL GROWTH IS NOT DISTURBED.

6: MAINTENANCE AND ESTABLISHMENT

THE MAINTENANCE AND ESTABLISHMENT PERIOD SHALL BE NOT LESS THAN SIX MONTHS. THE FOLLOWING WORKS SHALL BE CARRIED OUT AS REGULAR ROUTINE, WITH ATTENDANCES TO BE CARRIED OUT TO MEET MINIMUM WATERING REQUIREMENTS.

6.1: REGULARLY DEEP WATER ALL AREAS. TURF SHALL BE WATERED AT MINIMUM INTERVALS OF TWICE PER WEEK UNTIL TURF HAS ACHIEVED A HEIGHT OF 50MM ABOVE PLANTED HEIGHT AT WHICH TIME INITIAL MOWING SHALL BE CARRIED OUT. TURF SHALL BE REGULARLY MOWN AND WATERED THEREAFTER. ALL GRASS CLIPPINGS SHALL BE REMOVED FROM THE SITE, MULCHED AREAS SHALL BE DEEP WATERED AT MINIMUM INTERVALS OF ONE WEEK

6.2: REPLACE ANY PLANTS THAT DO NOT PROGRESS, OR DIE, DURING THE MAINTENANCE PERIOD.

6.3: KEEP ALL GRASSING AND PLANTED ZONES IN A WEED FREE CONDITION: TREAT ALL PLANTS WHICH SUFFER DISEASE OR INSECT INFESTATION WITHIN THIS PERIOD

7: PROTECTION OF TREES RETAINED ON AND ADJACENT TO SITE

EXISTING TREES SO INDICATED SHALL BE RETAINED. THE TREES SHALL BE PROTECTED FOR THE PERIOD OF CONSTRUCTION BY THE ERECTION OF A FENCE NOT LESS THAN 1800 HIGH, SET OUT 5 TIMES THE STEM DIAMETER OF THE TREE, OR 3 METRES CLEAR OF THE TREE, WHICHEVER IS THE GREATER. WHERE EXISTING PROTECTION FENCING EXISTS, IT SHALL BE MAINTAINED. THE PROTECTED ZONE WITHIN THIS FENCE SHALL NOT BE INTERFERED WITH IN ANY WAY DURING CONSTRUCTION; THE PROTECTED AREA SHALL BE MULCHED AT THE TIME OF ERECTION OF THE PROTECTION FENCES WITH LEAF LITTER MULCH TO A THICKNESS OF 75 MM AND THE FENCED ZONE SHALL BE REGULARLY WATERED. FINISHING LANDSCAPE WORKS WITHIN THESE AREAS SHALL BE CARRIED OUT ON GROUND LEVELS AS FOUND, WITH MINIMUM CULTIVATION. PROVIDE SIMILAR PROTECTION TO PRIMARY ROOT ZONES OF TREES ON ADJOINING PROPERTIES WHERE ROOT ZONES PROJECT INTO THE PROPERTY.

8: LANDSCAPE CONSTRUCTION IN PLANTER **BOXES AND ON SUSPENDED CONCRETE SLABS**

LANDSCAPE CONSTRUCTION WORKS INCLUDING DRAINAGE BASE, FILTERS, SAND AND TOPSOIL FILLING ALL SHALL BE CARRIED OUT AS DETAILED AND ANNOTATED ON THIS DRAWING. NO WORKS SHALL BE CARRIED OUT ON SLABS AND WITHIN PLANTER BOXES UNTIL ALL DRAINAGE INSTALLATIONS HAVE BEEN CHECKED TO ENSURE THAT NO WATER IS HELD ON SLABS. ANY PONDING SHALL BE REMOVED PRIOR TO COMMENCEMENT OF FILLING.

9: WEED ERADICATION

THE ERADICATION OF THESE WEEDS IS TO BE CARRIED OUT PROGRESSIVELY THROUGHOUT THE PERIOD OF CONSTRUCTION. EXCEPT WHERE EXCAVATION WORKS FOR BUILDINGS NECESSITATES BULK EXCAVATION OF THESE PLANTS, EACH OUTBREAK OF THE PLANTS SHALL BE PROGRESSIVELY ERADICATED BY PROGRESSIVE APPLICATIONS OF WEEDICIDES SELECTED FOR THE SPECIFIC WEEDS ENCOUNTERED. APPLICATIONS OF WEEDICIDES SHALL BE CARRIED OUT STRICTLY IN ACCORDANCE WITH THE MANUFACTURER'S DIRECTIONS AND IN ACCORDANCE WITH ANY SAFE WORKING REQUIREMENTS APPLICABLE TO THE CONSTRUCTION SITE AND TO ADJOINING SITES.

REVISION SCHEDULE SUE DESCRIPTION B DEVELOPMENT APPLICATION C GENERAL AMENDMENTS D GENERAL AMENDMENTS G GENERAL AMENDMENTS F GENERAL AMENDMENTS G GENERAL AMENDMENTS G GENERAL AMENDMENTS C GENERAL REVISION TO GF PLAN ADJUSTED CLASSROOM SIZES

GENERAL REVISION TO GF PLAN

CONSULTANTS

NORTH POINT WESTMINSTER PROJECTS DRAWING TITLE LANDSCAPING SPECIFICATION

THIS DRAWING ISSUE HAS BEEN REVIEWED BY DIRECTOR - SC

DATE 02/11/2021 PROJECT NUMBER 037 / 17-18 SCALE @ A1

DRAWING No.

ISSUE

Н

1:50

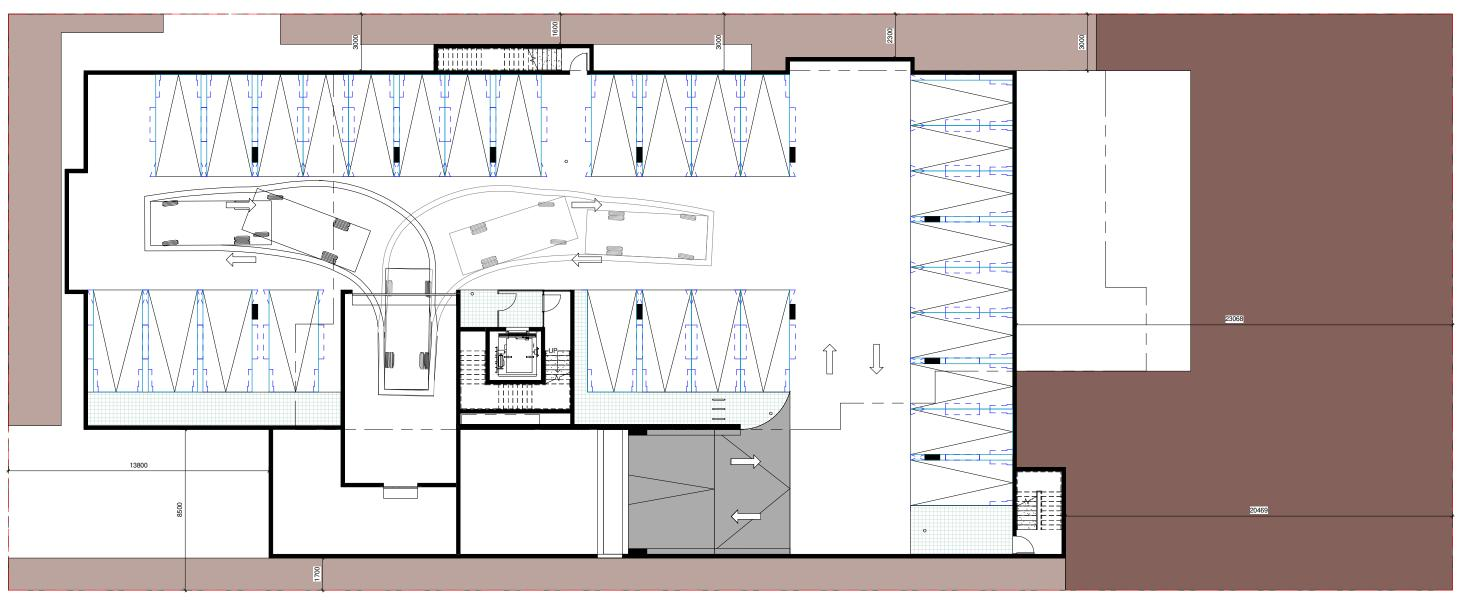
A502

PROPOSED CHILDCARE 54 Westminster Street Schofields

JS Architects Pty Ltd

Suite 4.04, Level 4, No: 5 Celebration Drive BELLA VISTA ~ NSW 2153 Australia :61 2 8814-6991 FAX: 61 2 8814-6992 :61 412 06 06 04





DEEP SOIL DIAGRAM
1:100

SITE AREA: 2327 sqm

DEEP SOIL PROVIDED (Min 6m Depth): 527.069m² (22.65%) TOTAL DEEP SOIL PROVIDED: 778.281m² (33.44%)

REVISIO	ON SCHEDULE			
ISSUE	DESCRIPTION	ISSUED BY	DRAWN BY	DATE
Α	DRAFT PLANS	NF	SO	01/12/202
В	DEVELOPMENT APPLICATION	NF	SO	07/12/202
С	GENERAL AMENDMENTS	NF	SO	04/01/202
D	GENERAL AMENDMENTS	NF	SO	21/05/202
E	GENERAL AMENDMENTS	AS	SO	29/07/202
F	GENERAL AMENDMENTS	NF	SO	27/09/202
G	GENERAL REVISION TO GF PLAN ADJUSTED CLASSROOM SIZES	NF	SO	28/10/202
Н	GENERAL REVISION TO GF PLAN	NF	SO	02/11/202

0m 2m 4m 6m 8m VISUAL SCALE 1:100 @ A1





WESTMINSTER PROJECTS DRAWING TITLE DEEP SOIL DIAGRAM

DATE	SCALE @ A1		
02/11/2021	1:100		
-		ISSUE	
PROJECT NUMBER	DRAWING No.	ISSUE	

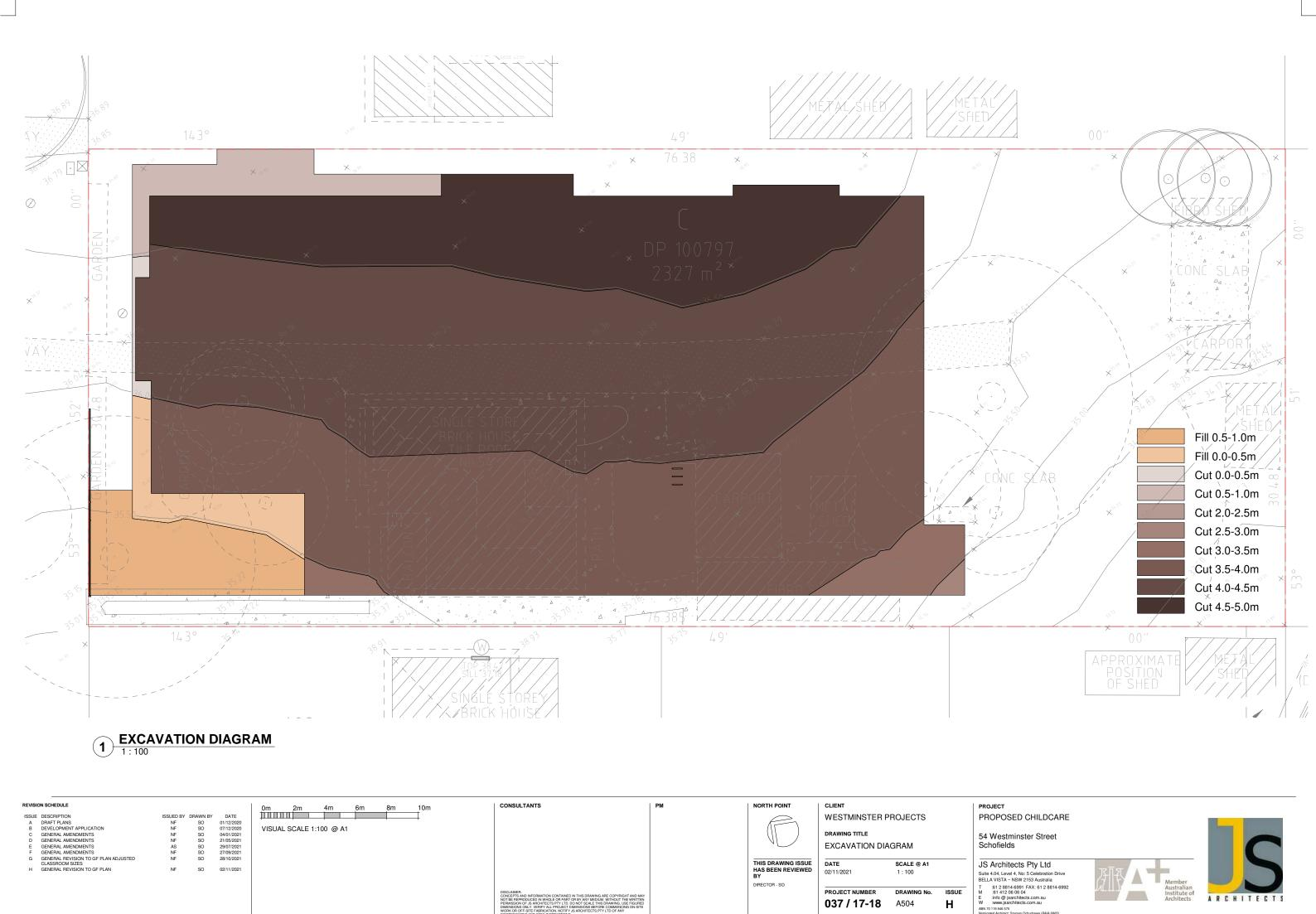
PROPOSED CHILDCARE

54 Westminster Street Schofields

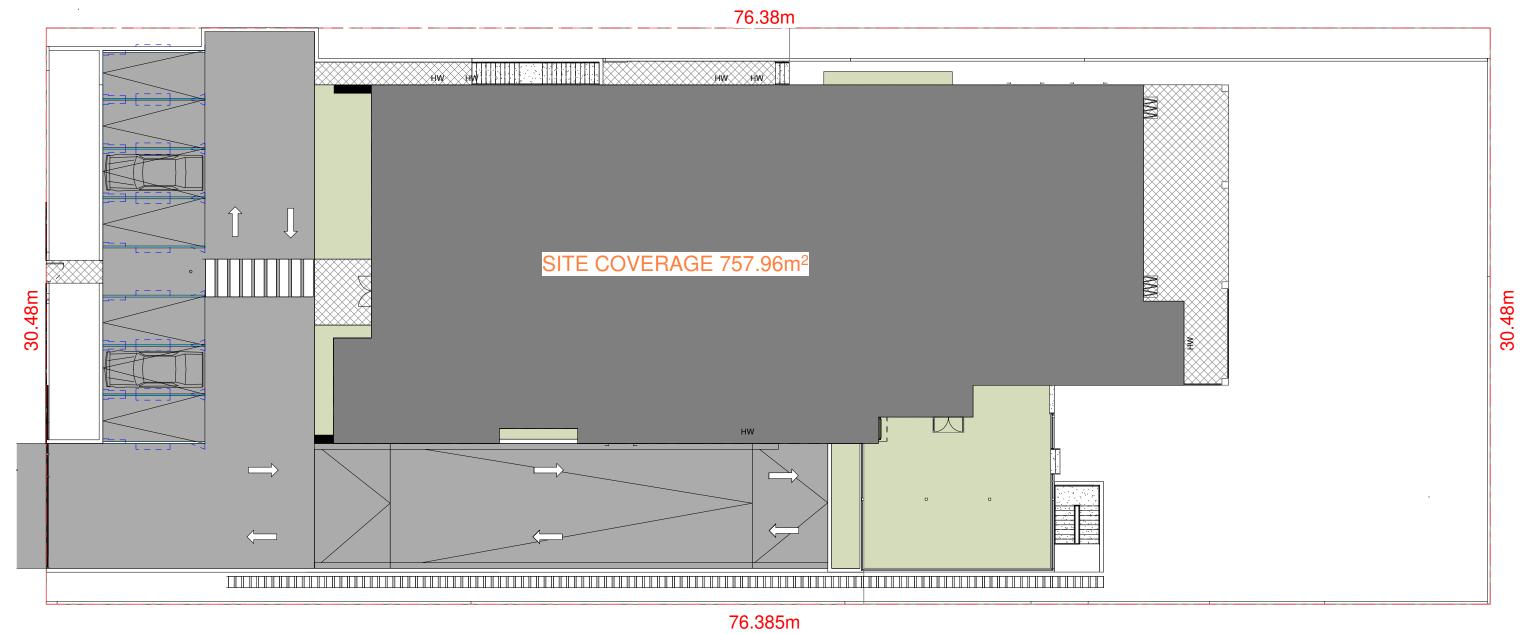
JS Architects Pty Ltd

Suite 4.04, Level 4, No: 5 Celebration Drive BELLA VISTA ~ NSW 2153 Australia T . \$12 8814-6991 FAX: 61 2 8814-6992 M . \$11412 05 06 04 E into @ jsanchitects.com.au W with a strong and the com.au W and the strong and



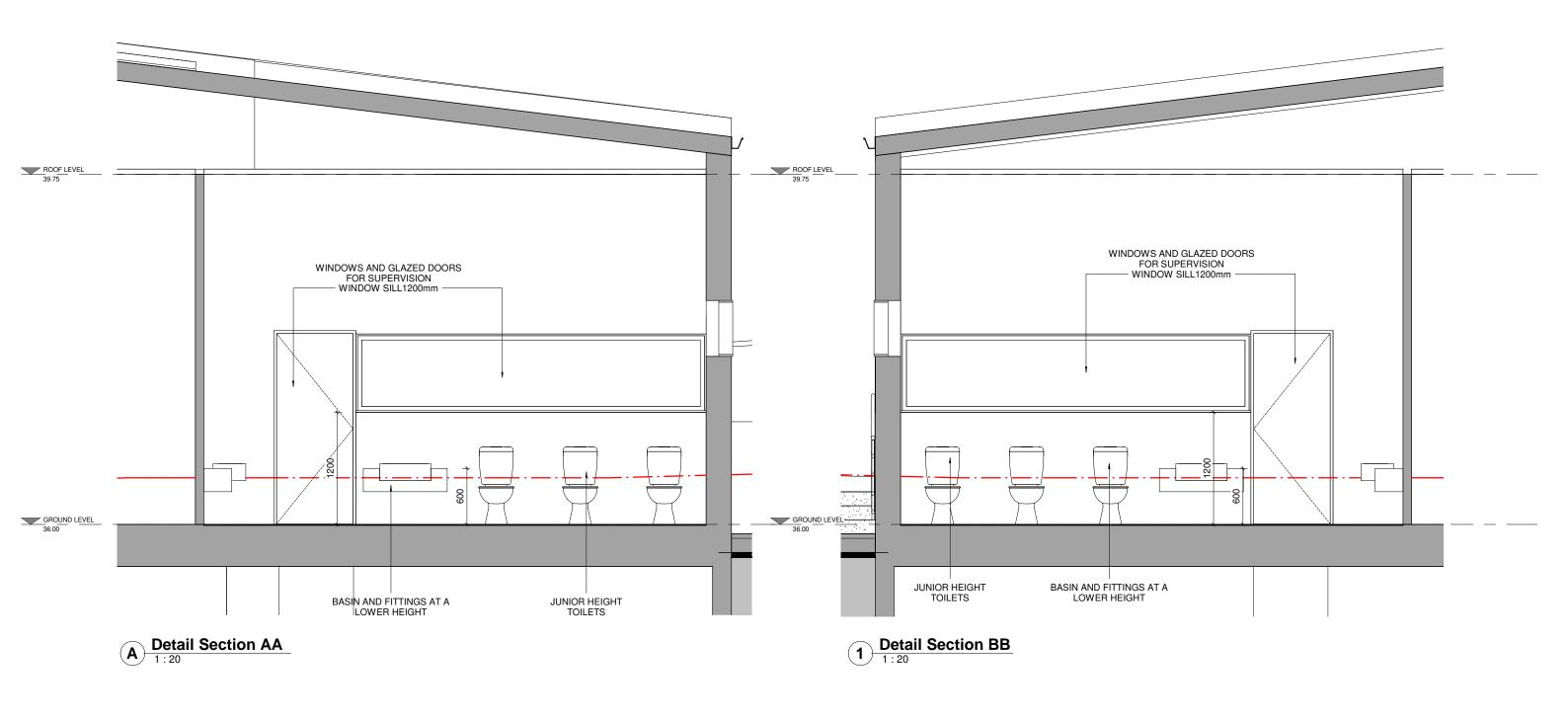



037 / 17-18 A504

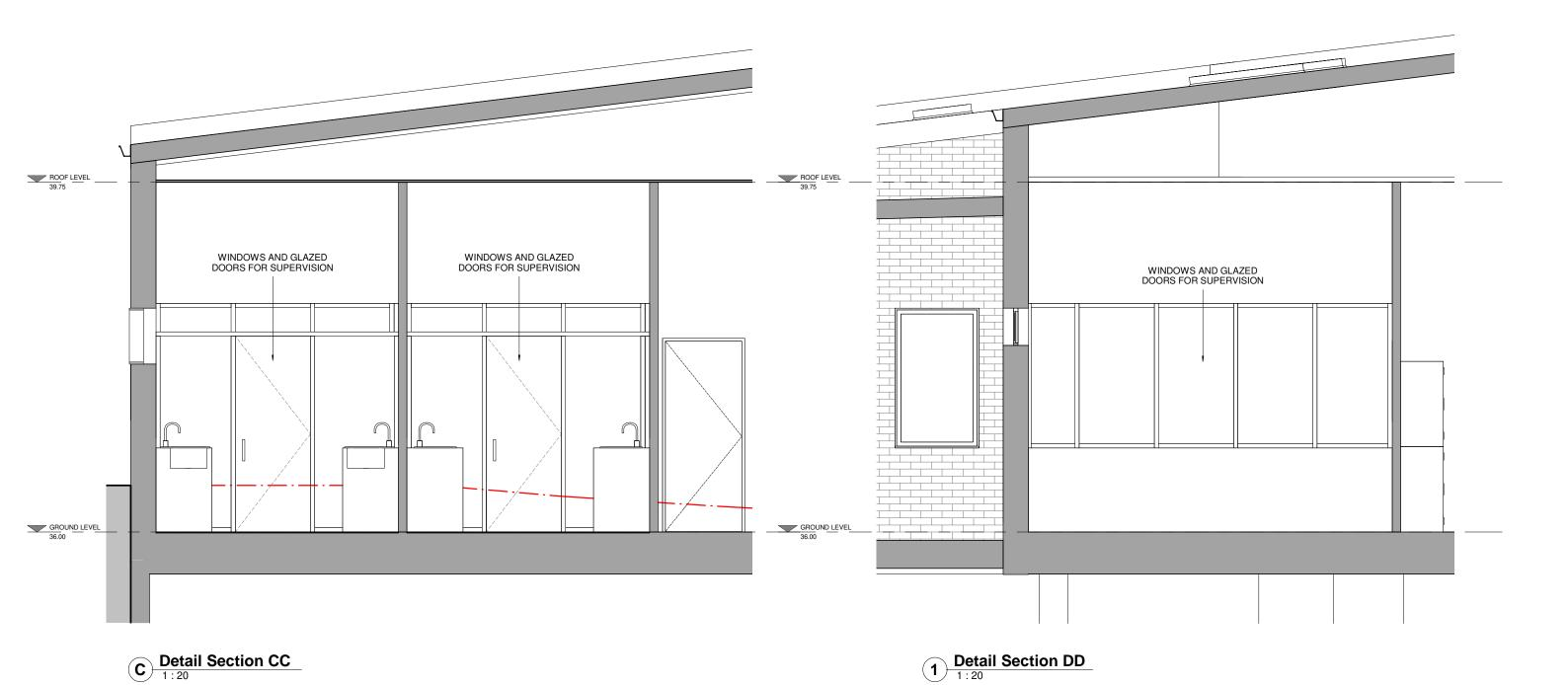




REVISION SCHEDULE		0m 2m 4m 6m 8m 10m	CONSULTANTS	PM	NORTH POINT	CLIENT	PROJECT
ISSUE DESCRIPTION	ISSUED BY DRAWN BY DATE					WESTMINSTER PROJECTS	PROPOSED CHILDCARE
E GENERAL AMENDMENTS AS SO F GENERAL AMENDMENTS NF SO G GENERAL REVISION TO GF PLAN ADJUSTED NF SO CLASSROOM SIZES H GENERAL REVISION TO GF PLAN NF SO	NF SO 27/09/2021 NF SO 28/10/2021	20 27/09/2021 VISUAL SCALE 1:100 @ A1	DISCLAMER: CONCEPTE RECOMMETTOR CONTAINED IN THIS SERVING ARE COPPRISE! AND MAY CONCEPTE REPODULED IN WHICLE OF PART OR BY ANY MEDIDAL WITHOUT THE WRITTEN PERMISSION OF 3.8 ARCHITECTS PTY LTD, DO NOT SCALE THIS DRAWING, USE TRUJERD DIMENSIONS OF VICE YEAR APPRIANCE OF THE WRITTEN PROJECT OF THE W	THIS DRAWING ISSUE HAS BEEN REVIEWED BY DIRECTOR - SO	DRAWING TITLE SITE COVERAGE DIAGRAM	54 Westminster Street Schofields	
					DATE SCALE @ A1 02/11/2021 1:100	JS Architects Pty Ltd Sulte 4.04, Level 4, No: 5 Celebration Drive BELLA VISTA - NSW 2153 Australia Member	
					DIRECTOR - SO	PROJECT NUMBER DRAWING No. ISSUE 037 / 17-18 A506 H	T :61 2 8814-6991 FAX: 61 2 8814-6992 Australian Institute of Architects com.au Awn/sarchitects.com.au Ann 70 11948-6757







REVISION SCHEDULE 0m 0.4m 0.8m 1.2m 1.6m 2m CONSULTANTS NORTH POINT CLIENT PROJECT ISSUE DESCRIPTION

E GENERAL AMENDMENTS

F GENERAL AMENDMENTS

G GENERAL REVISION TO GF PLAN ADJUSTED

CLASS/ROOM SIZES

H GENERAL REVISION TO GF PLAN WESTMINSTER PROJECTS PROPOSED CHILDCARE VISUAL SCALE 1:20 @ A1 DRAWING TITLE 54 Westminster Street Schofields DETAIL SECTION THIS DRAWING ISSUE HAS BEEN REVIEWED BY **DATE** 02/11/2021 SCALE @ A1 JS Architects Pty Ltd Suite 4.04, Level 4, No: S Celebration Drive
BELLA VISTA ~ NSW 2153 Australia
T . 61 2 8814-6991 FAX: 61 2 8814-6992
M . 614 120 06 60 4
E . info @ jsarchitects.com.au
W . www.jsarchitects.com.au
ABN 70 119 946 575
Mominated Architects. Symon Octudzawa (RMA 6865) 1:20

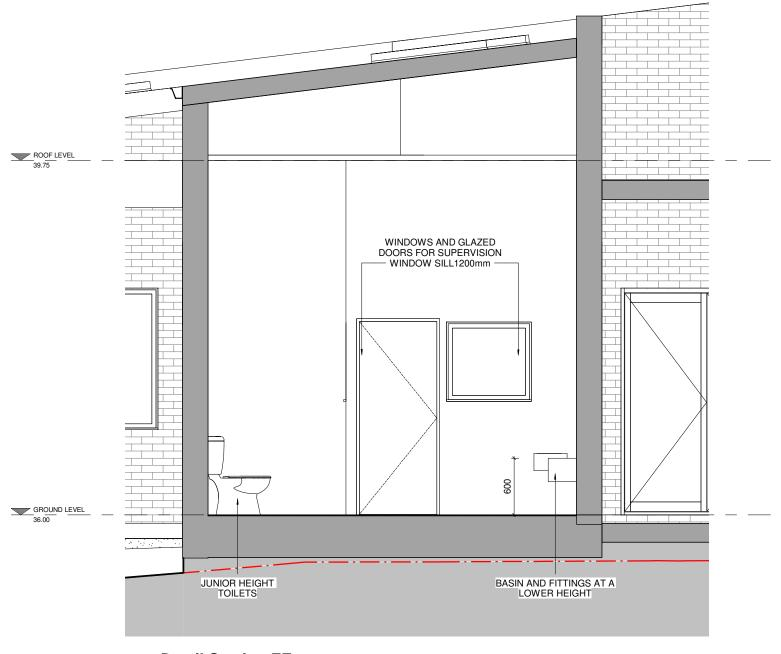
DIRECTOR - SO

PROJECT NUMBER


037 / 17-18 A508


DRAWING No.

ISSUE



Detail Section EE







WESTMINSTER PROJECTS DRAWING TITLE DETAIL SECTION

DATE 02/11/2021 SCALE @ A1 1:20

PROJECT NUMBER DRAWING No. ISSUE **037 / 17-18** A509

PROPOSED CHILDCARE

54 Westminster Street Schofields

JS Architects Pty Ltd



